

# Overview

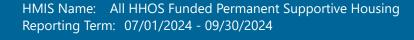
244

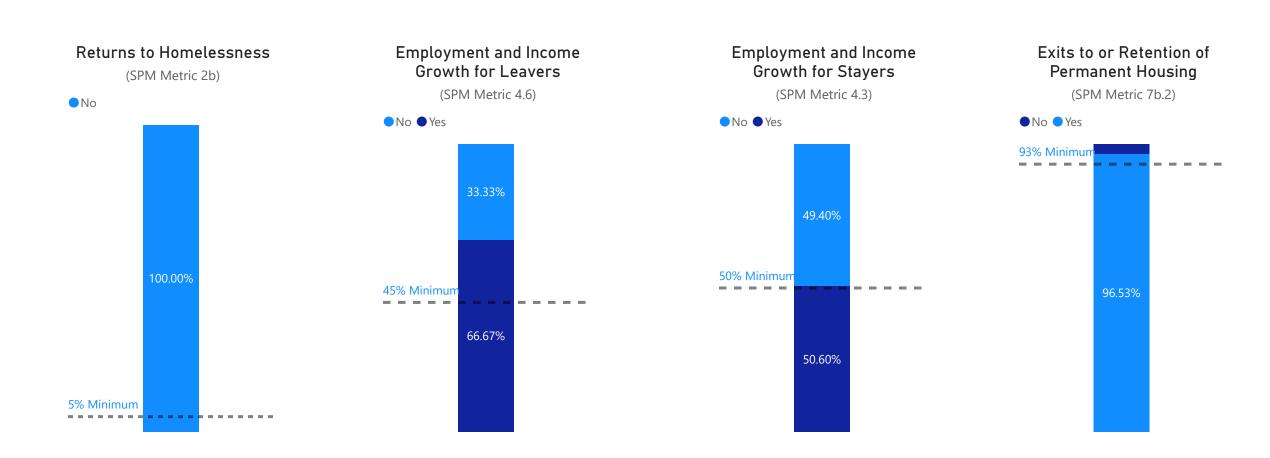
Number of Households Served

Average Rate of Utilization

90.4%

Min: 85%







# Overview


244


Number of Households Served

Average Rate of Utilization

90.4%

Min: 85%





Notes:

ICM SDG

Grants:

Department of Commerce: Systems Demonstration Grant (SDG)

Number of Households Served Projected Number: 2

Average Rate of Utilization

91.7%



HMIS Name: CC--PSH--ICM--SDG

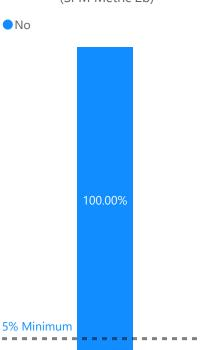
Contract Number of Beds: N/A HMIS Total Number of Beds: 52

Reporting Term: 07/01/2024 - 09/30/2024

(SPM Metric 2b)

No

OPR: 2024-0754



#### **Employment and Income** Growth for Leavers

(SPM Metric 4.6)

45% Minimum

**Employment and Income Growth for Stayers** 

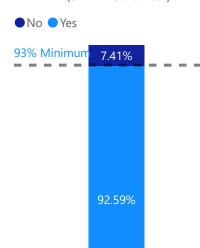
(SPM Metric 4.3)

50% Minimum

SPM metric 4.3 and 4.6 only apply to clients that have increased their income. None of the clients at the time of report have increased their income.



(SPM Metric 7b.2)



# ICM SDG CHF

10

Number of Households Served

Projected Number: 2

Average Rate of Utilization

97.2%

Min: 85%

HMIS Name: CC--PSH--ICM--SDG-PSH CHF Reporting Term: 07/01/2024 - 09/30/2024

OPR: 2024-0752

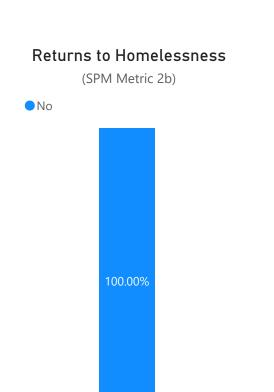
5% Minimum

Contract Number of Beds: 36 HMIS Total Number of Beds: 36

Notes:

### Grants:

Department of Commerce: Systems Demonstration Grant (SDG) - Permanent Supportive Housing



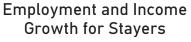
# Employment and Income Growth for Leavers

(SPM Metric 4.6)

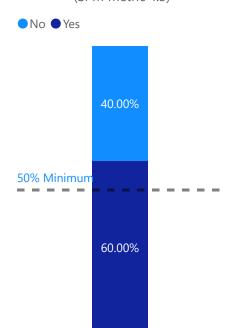
45% Minimum

SPM metric 4.6 only apply to clients that have increased their income.

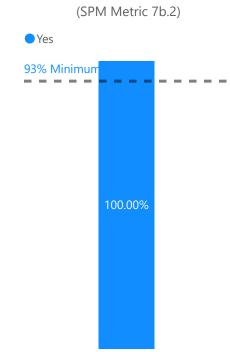
None of the clients at the time of report have exited and increased their income.



(SPM Metric 4.3)



### Exits to or Retention of Permanent Housing



# Home Yard Cottages

HMIS Name: TPW--PSH--Home Yard Cottages Reporting Term: 07/01/2024 - 09/30/2024

OPR: 2024-0765

Contract Number of Beds: 14 HMIS Total Number of Beds: 50

Notes:

Grants:

City of Spokane: Homeless Housing Assistance Act (HHAA)

their income. None of the clients at the time of report have

increased their income.

Number of Households Served Projected Number: 2

Average Rate of Utilization

92.7%

#### Returns to Homelessness

(SPM Metric 2b)

5% Minimum

This metric only applies to clients that have exited and have not returned to homeless within 2 years.

#### **Employment and Income Growth for Leavers**

(SPM Metric 4.6)

45% Minimum

**Employment and Income Growth for Stayers** 

(SPM Metric 4.3)

50% Minimum

SPM metric 4.3 and 4.6 only apply to clients that have increased

Exits to or Retention of Permanent Housing

(SPM Metric 7b.2)

Yes

100.00%

Grants:

# **PSH - Scattered Sites**

Projected Number: 38

158

Number of Households Served

Average Rate of Utilization

80.0%

HMIS Name: VOA--PSH--City HHAA Reporting Term: 07/01/2024 - 09/30/2024

OPR: 2024-0769

Contract Number of Beds: 155 HMIS Total Number of Beds: 50

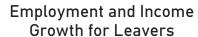
Notes:

#### Returns to Homelessness

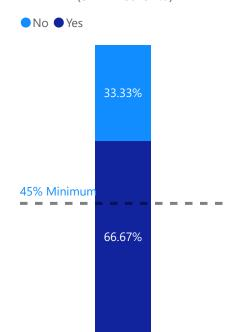
(SPM Metric 2b)

5% Minimum

This metric only applies to clients that have exited and have not returned to homeless within 2 years.



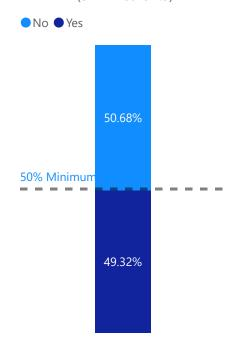
(SPM Metric 4.6)



#### **Employment and Income Growth for Stayers**

City of Spokane: Homeless Housing Assistance Act (HHAA)

(SPM Metric 4.3)



### Exits to or Retention of Permanent Housing

(SPM Metric 7b.2)

