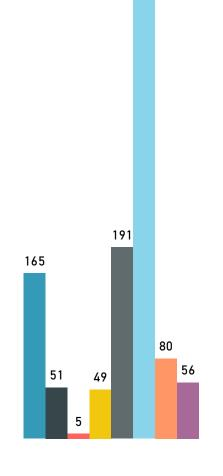
Q3 2023

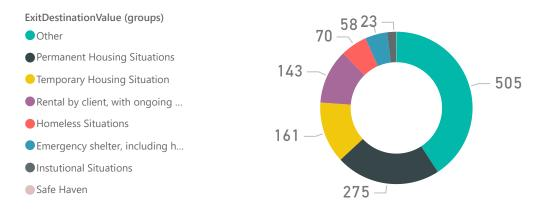
| Total Household Enrollments | Total Households Entering | Total Household Exits |
|-----------------------------|---------------------------|-----------------------|
| 6537 | 1090 | 1236 |

New Households Entering System





Exit Destinations for Households That Exited



Exit Destination by Household



Households in the Spokane Housing System

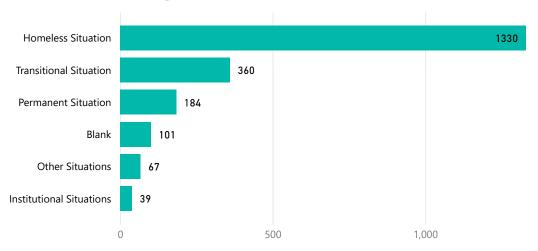


81%

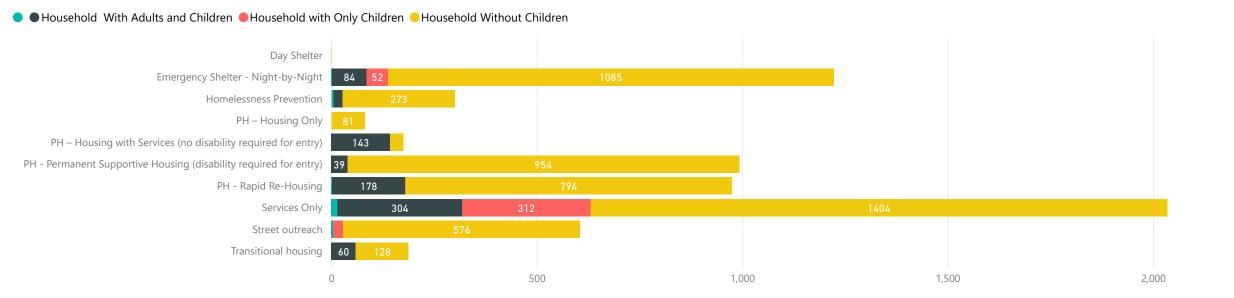
Household Type Calculated

- Household With Adults and Children
- Household with Only Children
- Household Without Children

Past Living Situation for New Household



Count of Household Types by Housing Solution/Intervention



New Client Demographics Entering the Spokane Housing System

