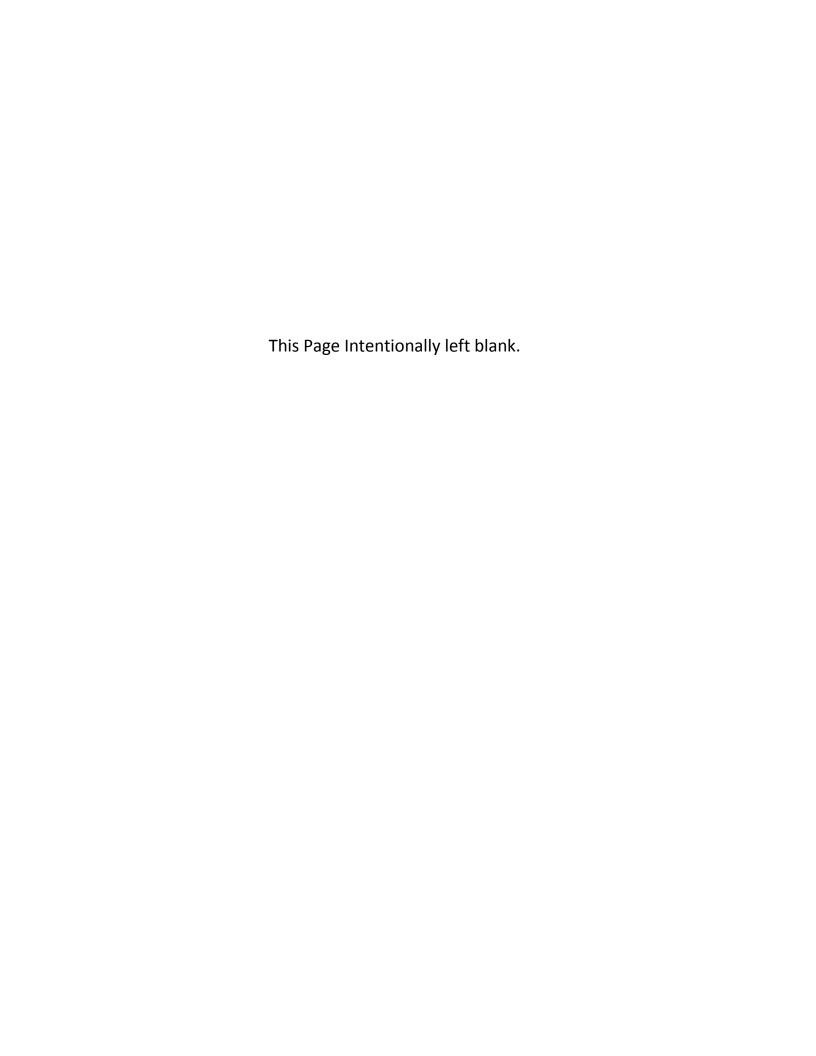
# Six Year Comprehensive



Wastewater
Program
2014-2019







### **MAYOR AND COUNCIL MEMBERS**

David Condon, Mayor
Ben Stuckart, Council President
Amber Waldref
Mike Fagan
Jon Snyder
Mike Allen
Steve Salvatori
Candace Mumm

### **PLAN COMMISSION MEMBERS**

President-Vacant
Vice President-Vacant
Asher Ernst
John Dietzman
Gail Prosser
Rick Dullanty
Brian McClatchey
Dennis Dellwo
Tom Reese

Candace Mumm, City Council Liaison Kaye Straight, Community Assembly Liaison

### **UTILITIES DIRECTOR**

**Rick Romero** 

### **WASTEWATER DEPARTMENT LEAD**

**Dale Arnold** 

### INTEGRATED CAPITAL MANAGEMENT

DIRECTOR
PRINCIPAL ENGINEER
PRINCIPAL ENGINEER(Acting)
SENIOR ENGINEER (Acting)
TECHNICIAN
Mike Taylor, P.E
Lars Hendron, P.E
Marcia Davis, P.E.
Mark Papich, P.E.
Richard McDermott

Date Printed: February 4, 2014

This Page Intentionally left blank.

# WASTEWATER MANAGEMENT DEPARTMENT

This Page Intentionally left blank.

# Wastewater Management Department

### **Department Goals**

We believe that clean water is fundamental to life itself. Because of vision, Wastewater Management will: 1) serve the regional community by protecting public health, property and the environment; 2) provide efficient service, both now and in the future, by utilizing sound financial and resource management natural practices; 3) enlist the support of the public and align organizational structure for attainment of this vision: continue to give the customer the best service value in the Pacific Northwest; and 5) recognize that our employees, as members of this community, are the key to success.



### **Contact Information**

Dale Arnold, Director, 625-7901, darnold@spokanecity.org

Name	Title	Telephone	email
Lars Hendron	Principal Engineer	625-7929	Ihendron@spokanecity.org
Marcia Davis	Principal Engineer (Actir	ng) 625-6398	mdavis@spokanecity.org
Mark Papich	Senior Engineer (Acting	) 625-6310	mpapich@spokanecity.org

### **Services Provided**

The City of Spokane's Wastewater Management (WWM) Department provides sewer collection, wastewater treatment, and stormwater management. The WWM Department is an enterprise fund, which provides goods or services to the public for a fee and makes the entity self-supporting. The department employs over 170 full-time and regular part-time staff, with an annual operating budget of over \$42 million dollars (excluding major capital expenditures).

## **Background**

<u>Sanitary collection system</u>: The City operates and maintains over 470 miles of sanitary sewer lines, 400 miles of "combined" sanitary and storm sewer lines, twenty-eight sewage lift stations and fourteen river crossings. The Sanitary collection system contains projects related to collecting sanitary sewage and conveying it to the Riverside Park Water Reclamation Plant (RPWRP).

<u>Stormwater</u>: The City operates and maintains over 350 miles of storm drain pipes and over 100 stormwater outfalls to the river. Stormwater contains infrastructure projects related to the collection, treatment and disposal of runoff resulting from either rain and/or melted snow.

Combined Sewer Overflow (CSO) Abatement: The City is under a NPDES Permit issued by the Washington State Department of Ecology. This permit requires the City of Spokane to complete improvements by 2017 to the combined sewer system to control the number of overflows that will discharge to the Spokane River from the City's CSO regulator structures. CSO Abatement projects will reduce overflows to the Spokane River from the individual CSO basins to no more than one per year on a 20-year average. Most of these projects include construction of off-line storage tanks for the temporary retention of mixed sanitary sewage and storm water. The City is working diligently to meet a 2017 Department of Ecology NPDES Permit deadline for completion of CSO abatement projects. Design costs include environmental documentation and property acquisition.

Total Maximum Daily Load (TMDL) Compliance: Washington State law requires the City to meet water quality standards of the Spokane River by enhancing treatment of wastewater generated by its wastewater treatment plant (RPWRF). Presently, TMDL requirements for phosphorus and dissolved oxygen are being developed, with other requirements planned for the future. The Spokane River and Lake Spokane do not have enough dissolved oxygen (DO) during the months of March through October to meet current Water Quality Standards (WQS). To comply with WQS, Total Maximum Daily Load (TMDL) requirements need to be met to return the river to a healthy condition. The Department of Ecology has determined the maximum TMDL for nutrients affecting DO in the Spokane River and Lake Spokane. The NPDES permit for the RPWRF was issued on June 23<sup>rd</sup> 2011 and included the implementation plan needed to meet the TMDL. The new permit will contain more stringent effluent limitations for phosphorus, ammonia and carbonaceous biological oxygen demand and will address reclaimed water use.

Riverside Park Water Reclamation Facility (RPWRF): The City's wastewater treatment plant treats approximately an average of 34 million gallons of wastewater each day. Discharge from the RPWRF into the Spokane River must meet the City's NPDES Permit. Capital projects will improve the City's treatment of wastewater prior to discharge to the Spokane River. The sequence of these projects is intended to allow full operation of the facility during construction. The projects have been organized into "Packages" based on priority of the work, physical sequence, locations and logistics, and to combine work of specialists for design efficiency.

### **Level of Service Standard**

The level of service (LOS) for sanitary sewage processing is 100 gallons per capita per day (GPCD). This means that the city must plan to be able to accommodate 100 gallons of sanitary sewage per day for every person in the service area. Although some citizens may generate less or more sanitary sewage, this is an accepted average that can be used for planning purposes.

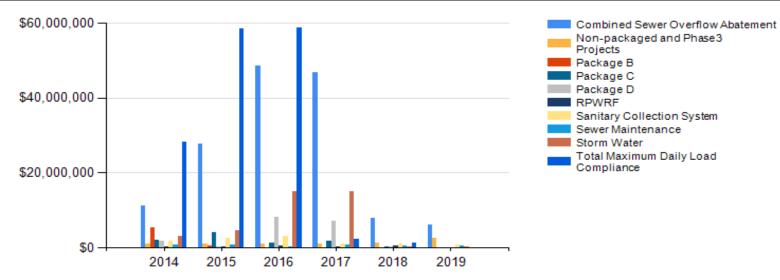
The RPWRF has the capacity to process approximately 44 million gallons per day (MGD) of regionally generated sanitary sewage. Of the 44 MGD, the city has, through interlocal agreements, transferred 10 MGD to Spokane County to serve unincorporated urban areas that are over the aquifer. This leaves the city with control of 34 MGD of RPWRF capacity. Of the 34 MGD, the city has about 2.3 MGD in surplus to serve future population growth. This will accommodate about 23,529 persons. Currently, the RPWRF is processing an average of approximately 34 MGD of regional sanitary sewage. This includes about 9.6 MGD that are associated with variable flow. Variable flow is water that infiltrates or inflows into the system and is not associated with sanitary sewer users. The city continues to make improvements to the sewer collection system to limit the amount of variable flow.

The level of service (LOS) for stormwater is to design public right-of-way for a 10-year rainfall frequency, prevent flooding of property during a 25-yr 24-hour rainfall event, and prevent damage to buildings for a 100-year rainfall event.

# **Spending by Category Summary**

Wastewater Management

Category	2014	2015	2016	2017	2018	2019	Total
Combined Sewer Overflow Abatement	\$11,337,930	\$27,758,673	\$48,421,213	\$46,794,000	\$7,900,000	\$6,100,000	\$148,311,816
Non-packaged and Phase 3 Projects	\$976,000	\$976,000	\$976,000	\$1,164,000	\$1,200,000	\$2,600,000	\$7,892,000
Package B	\$5,321,000	\$456,000	\$0	\$0	\$0	\$0	\$5,777,000
Package C	\$2,000,000	\$4,000,000	\$1,200,000	\$1,700,000	\$100,000	\$0	\$9,000,000
Package D	\$1,890,000	\$33,000	\$8,186,000	\$7,189,000	\$12,000	\$0	\$17,310,000
RPWRF	\$210,000	\$210,000	\$543,000	\$150,000	\$550,000	\$0	\$1,663,000
Sanitary Collection System	\$1,912,000	\$2,629,000	\$3,150,000	\$1,150,000	\$1,050,000	\$750,000	\$10,641,000
Sewer Maintenance	\$700,000	\$850,000	\$350,000	\$800,000	\$600,000	\$650,000	\$3,950,000
Storm Water	\$3,034,300	\$4,644,660	\$15,100,000	\$15,100,000	\$100,000	\$100,000	\$38,078,960
Total Maximum Daily Load Compliance	\$28,160,000	\$58,400,000	\$58,680,000	\$2,300,000	\$1,300,000	\$0	\$148,840,000
Total	\$55,541,230	\$99,957,333	\$136,606,213	\$76,347,000	\$12,812,000	\$10,200,000	\$391,463,776



# **Funding Summary by Project**

Wastewater Management

Combined Sewer Ove	rflow Abateme	nt							
Project Name	Funding Source	To Date	2014	2015	2016	2017	2018	2019	Project Total
CSO Basin 06 Improvements	Enterprise Fund Rates	\$0	\$0	\$0	\$967,800	\$0	\$0	\$0	\$967,800
	PWTF	\$0	\$967,000	\$3,217,000	\$1,508,000	\$0	\$0	\$0	\$5,692,000
·	Total	\$0	\$967,000	\$3,217,000	\$2,475,800	\$0	\$0	\$0	\$6,659,800
CSO Basin 12 Improvements	Enterprise Fund Rates	\$0	\$0	\$0	\$361,800	\$4,160,700	\$0	\$0	\$4,522,500
'	Total	\$0	\$0	\$0	\$361,800	\$4,160,700	\$0	\$0	\$4,522,500
CSO Basin 20 Improvements	Ecology SRF Loan	\$0	\$2,820,000	\$0	\$0	\$0	\$0	\$0	\$2,820,000
,	Total	\$0	\$2,820,000	\$0	\$0	\$0	\$0	\$0	\$2,820,000
CSO Basin 24 Improvements	Enterprise Fund Rates	\$0	\$1,021,700	\$1,021,700	\$11,749,900	\$11,749,900	\$0	\$0	\$25,543,200
,	Total	\$0	\$1,021,700	\$1,021,700	\$11,749,900	\$11,749,900	\$0	\$0	\$25,543,200
CSO Basin 24 Small Tanks on High Drive	Enterprise Fund Rates	\$0	\$1,689,600	\$0	\$0	\$0	\$0	\$0	\$1,689,600
·	Total	\$0	\$1,689,600	\$0	\$0	\$0	\$0	\$0	\$1,689,600
CSO Basin 26 Improvements	Ecology SRF Loan	\$0	\$1,195,000	\$0	\$0	\$0	\$0	\$0	\$1,195,000
	Enterprise Fund Rates	\$699,815	\$204,630	\$8,047,873	\$8,047,873	\$0	\$0	\$0	\$16,300,376
'	Total	\$699,815	\$1,399,630	\$8,047,873	\$8,047,873	\$0	\$0	\$0	\$17,495,376
CSO Basin 33 Improvements	Enterprise Fund Rates	\$0	\$0	\$9,266,100	\$11,759,840	\$7,249,400	\$0	\$0	\$28,275,340
,	Total	\$0	\$0	\$9,266,100	\$11,759,840	\$7,249,400	\$0	\$0	\$28,275,340
CSO Basin 34-1 (Playfair) Improvements	Ecology SRF Loan	\$0	\$0	\$0	\$0	\$0	\$500,000	\$500,000	\$1,000,000
,	Total	\$0	\$0	\$0	\$0	\$0	\$500,000	\$500,000	\$1,000,000
CSO Reduction Plan Update	Enterprise Fund Rates	\$0	\$100,000	\$0	\$0	\$0	\$0	\$0	\$100,000
,	Total	\$0	\$100,000	\$0	\$0	\$0	\$0	\$0	\$100,000
Integrated Plan Basins Improvements	Ecology SRF Loan	\$0	\$550,000	\$650,000	\$650,000	\$3,500,000	\$400,000	\$300,000	\$6,050,000
	Enterprise Fund Rates	\$0	\$2,700,000	\$3,600,000	\$6,600,000	\$13,500,000	\$7,000,000	\$5,300,000	\$38,700,000
	Total	\$0	\$3,250,000	\$4,250,000	\$7,250,000	\$17,000,000	\$7,400,000	\$5,600,000	\$44,750,000
Remaining CSO Basin Flow Control	Enterprise Fund Rates	\$0	\$90,000	\$1,956,000	\$6,776,000	\$6,634,000	\$0	\$0	\$15,456,000
	Total	\$0	\$90,000	\$1,956,000	\$6,776,000	\$6,634,000	\$0	\$0	\$15,456,000
Category Total		\$699,815	\$11,337,930	\$27,758,673	\$48,421,213	\$46,794,000	\$7,900,000	\$6,100,000	\$148,311,816

Non-packaged and Pl	nase 3 Projects								
Project Name	Funding Source	To Date	2014	2015	2016	2017	2018	2019	Project Total
Digester 4 & 5 heating upgrade and Headworks odor control	Enterprise Fund Rates	\$0	\$0	\$0	\$0	\$600,000	\$1,000,000	\$2,400,000	\$4,000,000
	Total	\$0	\$0	\$0	\$0	\$600,000	\$1,000,000	\$2,400,000	\$4,000,000
General Infrastructure Replacements	Enterprise Fund Rates	\$0	\$200,000	\$200,000	\$200,000	\$200,000	\$200,000	\$200,000	\$1,200,000
	Total	\$0	\$200,000	\$200,000	\$200,000	\$200,000	\$200,000	\$200,000	\$1,200,000
RPWRF-PMO Administration and Management	Enterprise Fund Rates	\$2,199,000	\$776,000	\$776,000	\$776,000	\$364,000	\$0	\$0	\$2,692,000
	Total	\$2,199,000	\$776,000	\$776,000	\$776,000	\$364,000	\$0	\$0	\$2,692,000
Category Total		\$2,199,000	\$976,000	\$976,000	\$976,000	\$1,164,000	\$1,200,000	\$2,600,000	\$7,892,000
Package B									
Project Name	Funding Source	To Date	2014	2015	2016	2017	2018	2019	Project Total
Plant Standby Power Upgrade	Enterprise Fund Rates	\$452,000	\$824,000	\$71,000	\$0	\$0	\$0	\$0	\$895,000
	Total	\$452,000	\$824,000	\$71,000	\$0	\$0	\$0	\$0	\$895,000
3. Digester Gas Compressor Room	Enterprise Fund Rates	\$1,197,000	\$2,182,000	\$187,000	\$0	\$0	\$0	\$0	\$2,369,000
	Total	\$1,197,000	\$2,182,000	\$187,000	\$0	\$0	\$0	\$0	\$2,369,000
6. Gravity Belt Thickeners 5&6	Enterprise Fund Rates	\$863,000	\$1,574,000	\$135,000	\$0	\$0	\$0	\$0	\$1,709,000
	Total	\$863,000	\$1,574,000	\$135,000	\$0	\$0	\$0	\$0	\$1,709,000
Disinfection Building heating improvements	Enterprise Fund Rates	\$0	\$248,000	\$21,000	\$0	\$0	\$0	\$0	\$269,000
	Total	\$0	\$248,000	\$21,000	\$0	\$0	\$0	\$0	\$269,000
Lubricant and oil storage and stormwater piping upgrades	Enterprise Fund Rates	\$0	\$493,000	\$42,000	\$0	\$0	\$0	\$0	\$535,000
	Total	\$0	\$493,000	\$42,000	\$0	\$0	\$0	\$0	\$535,000
Category Total		\$2,512,000	\$5,321,000	\$456,000	\$0	\$0	\$0	\$0	\$5,777,000
Package C									
Project Name	Funding Source	To Date	2014	2015	2016	2017	2018	2019	Project Total
Digester Facility #3 & Modifications to #4,#5	Enterprise Fund Rates	\$2,388,000	\$2,000,000	\$4,000,000	\$1,200,000	\$1,700,000	\$100,000	\$0	\$9,000,000
	Total	\$2,388,000	\$2,000,000	\$4,000,000	\$1,200,000	\$1,700,000	\$100,000	\$0	\$9,000,000
Category Total		\$2,388,000	\$2,000,000	\$4,000,000	\$1,200,000	\$1,700,000	\$100,000	\$0	\$9,000,000

Package D									
Project Name	Funding Source	To Date	2014	2015	2016	2017	2018	2019	Project Total
CEPT/HW Odor Control/Chemical Storage Facility	Enterprise Fund Rates	\$0	\$853,000	\$15,000	\$3,694,000	\$3,244,000	\$5,000	\$0	\$7,811,000
	Total	\$0	\$853,000	\$15,000	\$3,694,000	\$3,244,000	\$5,000	\$0	\$7,811,000
Primary Clarifier No. 5	Enterprise Fund Rates	\$0	\$751,000	\$13,000	\$3,252,000	\$2,856,000	\$5,000	\$0	\$6,877,000
	Total	\$0	\$751,000	\$13,000	\$3,252,000	\$2,856,000	\$5,000	\$0	\$6,877,000
Solids Recycle Pump Station	Enterprise Fund Rates	\$0	\$286,000	\$5,000	\$1,240,000	\$1,089,000	\$2,000	\$0	\$2,622,000
	Total	\$0	\$286,000	\$5,000	\$1,240,000	\$1,089,000	\$2,000	\$0	\$2,622,000
Category Total		\$0	\$1,890,000	\$33,000	\$8,186,000	\$7,189,000	\$12,000	\$0	\$17,310,000
RPWRF									
Project Name	Funding Source	To Date	2014	2015	2016	2017	2018	2019	Project Total
Anoxic Mixing Blades and Pumps Replacement	Enterprise Fund Rates	\$0	\$0	\$0	\$100,000	\$0	\$100,000	\$0	\$200,000
	Total	\$0	\$0	\$0	\$100,000	\$0	\$100,000	\$0	\$200,000
BioSolids Equipment Replacement	Enterprise Fund Rates	\$0	\$150,000	\$150,000	\$255,000	\$150,000	\$450,000	\$0	\$1,155,000
	Total	\$0	\$150,000	\$150,000	\$255,000	\$150,000	\$450,000	\$0	\$1,155,000
CSO Van Replacement	Enterprise Fund Rates	\$0	\$0	\$0	\$60,000	\$0	\$0	\$0	\$60,000
	Total	\$0	\$0	\$0	\$60,000	\$0	\$0	\$0	\$60,000
Major Lab Equipment Replacement	Enterprise Fund Rates	\$0	\$0	\$60,000	\$68,000	\$0	\$0	\$0	\$128,000
	Total	\$0	\$0	\$60,000	\$68,000	\$0	\$0	\$0	\$128,000
Serpentex Biosolids Conveyor Rebuild	Enterprise Fund Rates	\$0	\$60,000	\$0	\$60,000	\$0	\$0	\$0	\$120,000
	Total	\$0	\$60,000	\$0	\$60,000	\$0	\$0	\$0	\$120,000
Category Total		\$0	\$210,000	\$210,000	\$543,000	\$150,000	\$550,000	\$0	\$1,663,000
Sanitary Collection Sy			0044	2045	2044	2045	0040	0040	
Project Name	Funding Source	To Date	2014	2015	2016	2017	2018	2019	Project Total
City Wide On- Going Cure In Place Pipe (CIPP) Project	Enterprise Fund Rates	\$0	\$300,000	\$300,000	\$300,000	\$300,000	\$300,000	\$300,000	\$1,800,000
	Total	\$0	\$300,000	\$300,000	\$300,000	\$300,000	\$300,000	\$300,000	\$1,800,000
Collection System General Infrastructure Replacement	Enterprise Fund Rates	\$0	\$200,000	\$200,000	\$200,000	\$200,000	\$200,000	\$200,000	\$1,200,000
	Total	\$0	\$200,000	\$200,000	\$200,000	\$200,000	\$200,000	\$200,000	\$1,200,000

Sanitary Collection S	ystem								
Project Name	Funding Source	To Date	2014	2015	2016	2017	2018	2019	Project Total
Force Main Replacement	Enterprise Fund Rates	\$0	\$150,000	\$0	\$0	\$0	\$0	\$0	\$150,000
	Total	\$0	\$150,000	\$0	\$0	\$0	\$0	\$0	\$150,000
High Drive Sewer Pre-Design	Enterprise Fund Rates	\$0	\$100,000	\$0	\$0	\$0	\$0	\$0	\$100,000
	Total	\$0	\$100,000	\$0	\$0	\$0	\$0	\$0	\$100,000
Infrastructure Upgrade - Public	Enterprise Fund Rates	\$0	\$50,000	\$50,000	\$50,000	\$50,000	\$50,000	\$50,000	\$300,000
	Total	\$0	\$50,000	\$50,000	\$50,000	\$50,000	\$50,000	\$50,000	\$300,000
Joint City-County Marion Haye Intertie	Enterprise Fund Rates	\$0	\$0	\$1,079,000	\$0	\$0	\$0		
	Total	\$0	\$0	\$1,079,000	\$0	\$0	\$0	\$0	\$1,079,000
Large Line H2S Rehabilitation	Enterprise Fund Rates	\$0	\$500,000	\$500,000	\$500,000	\$300,000	\$200,000	\$200,000	
	Total	\$0	\$500,000	\$500,000	\$500,000	\$300,000	\$200,000	\$200,000	\$2,200,000
Lift Station Repair and Upgrade	Enterprise Fund Rates	\$0	\$312,000	\$0	\$0	\$0	\$0	\$0	\$312,000
	Total	\$0	\$312,000	\$0	\$0	\$0	\$0	\$0	\$312,000
Post Street Bridge Rehabilitation	Enterprise Fund Rates	\$0	\$0	\$200,000	\$1,800,000	\$0	\$0	\$0	\$2,000,000
	Total	\$0	\$0	\$200,000	\$1,800,000	\$0	\$0	\$0	\$2,000,000
Rehabilitation Projects	Enterprise Fund Rates	\$0	\$250,000	\$250,000	\$250,000	\$250,000	\$250,000	\$0	\$1,250,000
	Total	\$0	\$250,000	\$250,000	\$250,000	\$250,000	\$250,000	\$0	\$1,250,000
STEP Projects	Enterprise Fund Rates	\$0	\$50,000	\$50,000	\$50,000	\$50,000	\$50,000	\$0	\$250,000
	Total	\$0	\$50,000	\$50,000	\$50,000	\$50,000	\$50,000	\$0	\$250,000
Category Total		\$0	\$1,912,000	\$2,629,000	\$3,150,000	\$1,150,000	\$1,050,000	\$750,000	\$10,641,000
Sewer Maintenance									
Project Name	Funding Source	To Date	2014	2015	2016	2017	2018	2019	Project Total
Short Line Service Truck 2017	Enterprise Fund Rates	\$0	\$0	\$0	\$0	\$150,000	\$0	\$0	\$150,000
	Total	\$0	\$0	\$0	\$0	\$150,000	\$0	\$0	
10 Yard Dump Truck 2014	Enterprise Fund Rates	\$0	\$225,000	\$0	\$0	\$0			
	Total	\$0	\$225,000	\$0	\$0	\$0	\$0		
Catch Basin Truck 2014	Enterprise Fund Rates	\$0	\$200,000	\$0	\$0	\$0			
	Enterprise Fund Rates	\$0	\$200,000	\$0	\$0	\$0	\$0		
	Total	\$0	\$400,000	\$0	\$0	\$0	\$0	\$0	\$400,000

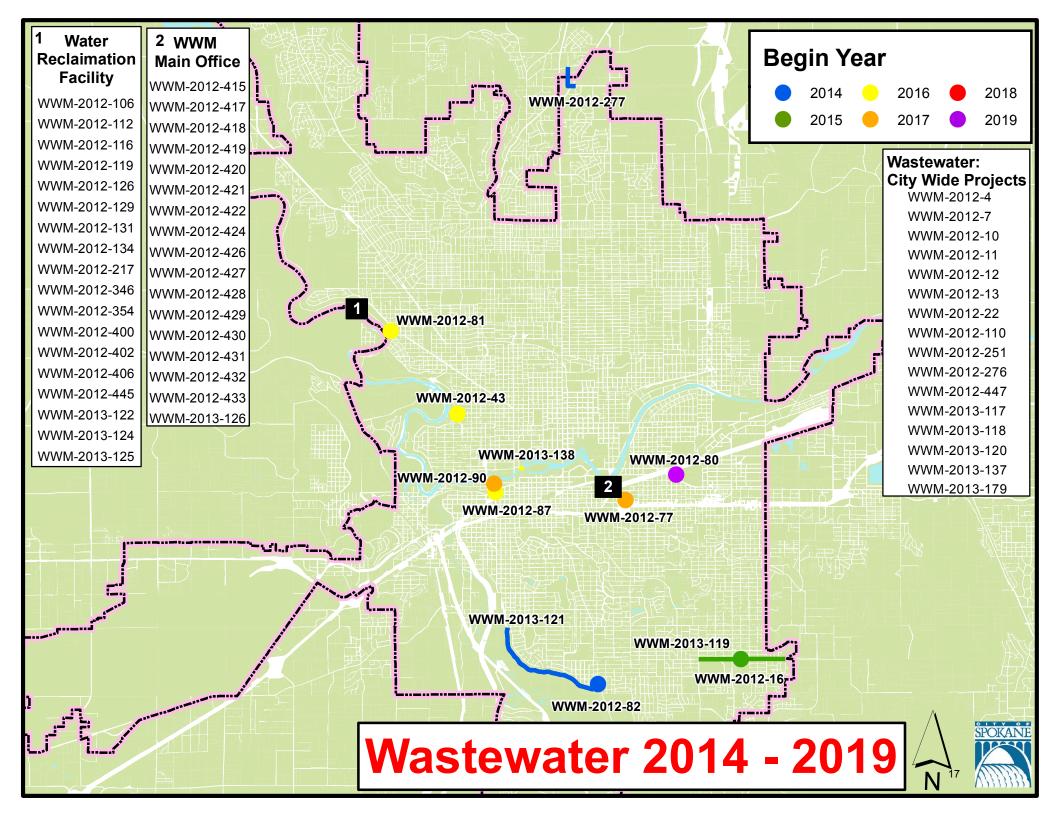
Sewer Maintenance									
Project Name	Funding Source	To Date	2014	2015	2016	2017	2018	2019	Project Total
Catch Basin Truck 2015	Enterprise Fund Rates	\$0	\$0	\$200,000	\$0	\$0	\$0	\$0	\$200,000
	Total	\$0	\$0	\$200,000	\$0	\$0	\$0	\$0	\$200,000
Closed Circuit Television Inspection 2017	Enterprise Fund Rates	\$0	\$0	\$0	\$0	\$200,000	\$0	\$0	\$200,000
	Total	\$0	\$0	\$0	\$0	\$200,000	\$0	\$0	\$200,000
Closed Circuit Television Inspection Truck 2016	Enterprise Fund Rates	\$0	\$0	\$0	\$200,000	\$0	\$0	\$0	\$200,000
	Total	\$0	\$0	\$0	\$200,000	\$0	\$0	\$0	\$200,000
Closed Circuit Television Inspection Truck 2018	Enterprise Fund Rates	\$0	\$0	\$0	\$0	\$0	\$200,000	\$0	\$200,000
	Total	\$0	\$0	\$0	\$0	\$0	\$200,000	\$0	\$200,000
Closed Circut Television Inspection Truck 2015	Enterprise Fund Rates	\$0	\$0	\$200,000	\$0	\$0	\$0	\$0	\$200,000
	Total	\$0	\$0	\$200,000	\$0	\$0	\$0	\$0	\$200,000
Combination Sewer Cleaners	Enterprise Fund Rates	\$0	\$0	\$0	\$0	\$0	\$0	\$650,000	\$650,000
	Total	\$0	\$0	\$0	\$0	\$0	\$0	\$650,000	\$650,000
Heavy Construction Equipment 2015	Enterprise Fund Rates	\$0	\$0	\$300,000	\$0	\$0	\$0	\$0	\$300,000
	Total	\$0	\$0	\$300,000	\$0	\$0	\$0	\$0	\$300,000
Heavy Construction Equipment 2017	Enterprise Fund Rates	\$0	\$0	\$0	\$0	\$300,000	\$0	\$0	\$300,000
	Total	\$0	\$0	\$0	\$0	\$300,000	\$0	\$0	\$300,000
Jet Rodder 2018	Enterprise Fund Rates	\$0	\$0	\$0	\$0	\$0	\$200,000	\$0	\$200,000
	Total	\$0	\$0	\$0	\$0	\$0	\$200,000	\$0	\$200,000
Mechanical Sewer Rodder 2015	Enterprise Fund Rates	\$0	\$0	\$150,000	\$0	\$0	\$0	\$0	\$150,000
	Total	\$0	\$0	\$150,000	\$0	\$0	\$0	\$0	\$150,000
North Side Service Truck 2017	Enterprise Fund Rates	\$0	\$0	\$0	\$0	\$150,000	\$0	\$0	\$150,000
	Total	\$0	\$0	\$0	\$0	\$150,000	\$0	\$0	\$150,000
One Ton Dump Truck 2014	Enterprise Fund Rates	\$0	\$75,000	\$0	\$0	\$0	\$0	\$0	\$75,000
	Total	\$0	\$75,000	\$0	\$0	\$0	\$0	\$0	\$75,000
Pumper/Tank Truck 2016	Enterprise Fund Rates	\$0	\$0	\$0	\$150,000	\$0	\$0	\$0	\$150,000
	Total	\$0	\$0	\$0	\$150,000	\$0	\$0	\$0	\$150,000

Sewer Maintenance									
Project Name	Funding Source	To Date	2014	2015	2016	2017	2018	2019	Project Total
Pumper/Tank Truck 2018	Enterprise Fund Rates	\$0	\$0	\$0	\$0	\$0	\$200,000	\$0	\$200,000
	Total	\$0	\$0	\$0	\$0	\$0	\$200,000	\$0	\$200,000
Category Total		\$0	\$700,000	\$850,000	\$350,000	\$800,000	\$600,000	\$650,000	\$3,950,000
Storm Water									
Project Name	Funding Source	To Date	2014	2015	2016	2017	2018	2019	Project Total
37th Avenue Stormwater Upsizing	Enterprise Fund Rates	\$0	\$20,000	\$230,000	\$0	\$0	\$0	\$0	\$250,000
	Total	\$0	\$20,000	\$230,000	\$0	\$0	\$0	\$0	\$250,000
Bio-Infiltration System Rehabilitation	Enterprise Fund Rates	\$0	\$100,000	\$100,000	\$100,000	\$100,000	\$100,000	\$100,000	\$600,000
	Total	\$0	\$100,000	\$100,000	\$100,000	\$100,000	\$100,000	\$100,000	\$600,000
	Ecology SRF Loan	\$6,000,000	\$2,000,000	\$3,000,000	\$1,000,000	\$0	\$0	\$0	\$6,000,000
Improvements	Enterprise Fund Rates	\$0	\$0	\$0	\$14,000,000	\$15,000,000	\$0	\$0	\$29,000,000
	Total	\$6,000,000	\$2,000,000	\$3,000,000	\$15,000,000	\$15,000,000	\$0	\$0	\$35,000,000
Hazel's Creek Downstream	Ecology SRF Loan	\$0	\$114,300	\$1,314,660	\$0	\$0	\$0	\$0	\$1,428,960
	Total	\$0	\$114,300	\$1,314,660	\$0	\$0	\$0	\$0	\$1,428,960
High Drive Stormwater Improvements	Enterprise Fund Rates	\$0	\$800,000	\$0	\$0	\$0	\$0	\$0	\$800,000
	Total	\$0	\$800,000	\$0	\$0	\$0	\$0	\$0	\$800,000
Category Total		\$6,000,000	\$3,034,300	\$4,644,660	\$15,100,000	\$15,100,000	\$100,000	\$100,000	\$38,078,960
<b>Total Maximum Daily</b>	Load Compliar	ice							
Project Name	Funding Source	To Date	2014	2015	2016	2017	2018	2019	Project Total
Next Level of Treatment Implementation	Enterprise Fund Rates	\$0	\$28,160,000	\$58,400,000	\$58,400,000	\$2,000,000	\$0	\$0	\$146,960,000
	Total	\$0	\$28,160,000	\$58,400,000	\$58,400,000	\$2,000,000	\$0	\$0	\$146,960,000
Reclaimed Water Distribution Projects	Enterprise Fund Rates	\$0	\$0	\$0	\$280,000	\$300,000	\$1,300,000	\$0	\$1,880,000
	Total	\$0	\$0	\$0	\$280,000	\$300,000	\$1,300,000	\$0	\$1,880,000
Department Total		\$13,798,815	\$55,541,230	\$99,957,333	\$136,606,213	\$76,347,000	\$12,812,000	\$10,200,000	\$391,463,776

This Page Intentionally left blank.

# Wastewater Management Department Project Reports

This Page Intentionally left blank.



# **CSO Basin 06 Improvements**

WWM-2012-81

### **Executive Summary:**

After evaluation of CSO as part of the Integrated Plan, a below ground storage and/or separated stormwater facilities such as dry wells and swales will be constructed.

### **Project Justification:**

The purpose of this project is to meet Ecology regulations to reduce the discharge of untreated sewage to the Spokane River to one discharge per year using a 20 year moving average. To meet this regulation, flow stormwater peak combined sewage flows will be stored and gradually sent to the RPWRF. Separation and infiltration of stormwater is possible for CSO Basin 6 because of ground infiltration and distance to the Aquifer.

### Location:

Other Location

Northwest Boulevard and Kiernan Street.

### **Project Status:**

Active

Pre-design is complete for an underground storage tank. CSO Basin is one the Next Four projects identified as part of the Clean Water Integrated Plan.

### **External Factors:**

CSO Basin 6 has one of the six largest discharges by volume to the Spokane River and is being prioritized in the Integrated Plan. Council action is required to approve Enterprise Fund Rates in order to fully fund this project.

### Maintenance:

Maintenance of capital facilities, buildings and infrastructure has an impact on a Department's operating budget, and thus routine maintenance costs for new and ongoing projects are identified in the table below.

	2014	2015	2016	2017	2018	2019	Total
Expected Annual Maintenance	\$0	\$0	\$0	\$0	\$0	\$0	\$0

# CSO Basin 06 Improvements

WWM-2012-81

### Spending:

Project Phase	Spending To	Estimated Spending							
	Date	2014	2015	2016	2017	2018	2019	6-Year Total	
Construction	\$0	\$0	\$2,155,390	\$3,856,520	\$0	\$0	\$0	\$6,011,910	\$6,011,910
Design	\$0	\$647,890	\$0	\$0	\$0	\$0	\$0	\$647,890	\$647,890
Total	\$0	\$647,890	\$2,155,390	\$3,856,520	\$0	\$0	\$0	\$6,659,800	\$6,659,800

### **Funding:**

Funding Name	Source	Status*	Funding to Date				Estimated Fundi	ng		
			Date	2014	2015	2016	2017	2018	2019	Total
Enterprise Fund Rates	Local	Identified	\$0	\$0	\$0	\$967,800	\$0	\$0	\$0	\$967,800
PWTF	State	Identified	\$0	\$967,000	\$3,217,000	\$1,508,000	\$0	\$0	\$0	\$5,692,000
Total			\$0	\$967,000	\$3,217,000	\$2,475,800	\$0	\$0	\$0	\$6,659,800

<sup>\*</sup>Status definitions:

- Unidentified: Funding source has not yet been determined
- Identified: Funding source has been found, but not yet requested
- Applied: Grant or loan application has been submitted, or budget has been requested
- Awarded: Grant or loan has been offered but the contract has not yet been signed or budget has not yet been approved by Council
- Encumbered: Project contract has been signed and funds have been allocated to spend on the project

# **CSO Basin 12 Improvements**

WWM-2012-43

### **Executive Summary:**

Design and construction storage facility for CSO Basin 12.

### **Project Justification:**

The purpose of this project is to meet Ecology regulations to reduce the discharge of untreated sewage to the Spokane River to one discharge per year using a 20 year moving average. To meet this regulation, flow stormwater peak combined sewage flows will be stored and gradually sent to the RPWRF. Separation and infiltration of stormwater is possible for CSO Basin 12 because of ground infiltration and distance to the Aquifer.

### Location:

Other Location

Pettet Avenue and Nora Avenue

### **Project Status:**

Active

Pre-design is underway. Design is anticipated to begin in 2017.

### **External Factors:**

CSO Basin 12 has one of the six largest discharges by volume to the Spokane River and is being prioritized in the Integrated Plan. Council action is required to approve Enterprise Fund Rates in order to fully fund this project.

### Maintenance:

Maintenance of capital facilities, buildings and infrastructure has an impact on a Department's operating budget, and thus routine maintenance costs for new and ongoing projects are identified in the table below.

	2014	2015	2016	2017	2018	2019	Total
Expected Annual Maintenance	\$0	\$0	\$0	\$0	\$0	\$0	\$0

# **CSO Basin 12 Improvements**

WWM-2012-43

### Spending:

Project Phase	Spending To				Estimated Spen	ding			Total
	Date	2014	2015	2016	2017	2018	2019	6-Year Total	
Construction	\$0	\$0	\$0	\$4,160,700	\$0	\$0	\$0	\$4,160,700	\$4,160,700
Design	\$0	\$0	\$361,800	\$0	\$0	\$0	\$0	\$361,800	\$361,800
Total	\$0	\$0	\$361,800	\$4,160,700	\$0	\$0	\$0	\$4,522,500	\$4,522,500

### **Funding:**

Funding Name	Source	Status*	Funding to				Estimated Fundi	ng		
		Date	2014	2015	2016	2017	2018	2019	Total	
Enterprise Fund Rates	Local	Identified	\$0	\$0	\$0	\$361,800	\$4,160,700	\$0	\$0	\$4,522,500
Total			\$0	\$0	\$0	\$361,800	\$4,160,700	\$0	\$0	\$4,522,500

<sup>\*</sup>Status definitions:

- Unidentified: Funding source has not yet been determined
- Identified: Funding source has been found, but not yet requested
- Applied: Grant or loan application has been submitted, or budget has been requested
- Awarded: Grant or loan has been offered but the contract has not yet been signed or budget has not yet been approved by Council
- Encumbered: Project contract has been signed and funds have been allocated to spend on the project

# **CSO Basin 20 Improvements**

WWM-2012-82

### **Executive Summary:**

Design and construction of a storage facility for CSO Basin 20.

### **Project Justification:**

This project will design and construct a CSO storage facility near Scott Street and 43rd Avenue to meet Department of Ecology regulations. Major features of the facility include installation of flow controls; self cleaning flush mechanisms; a new regulator and remote sensors. The purpose of this project is to meet Ecology regulations to reduce the discharge of untreated sewage to the eliminating the existing outfall to Latah Creek.

### Location:

Other Location

Garfield Street and 43rd Avenue

### **Project Status:**

Active

Pre-design work is underway.

### **External Factors:**

The outfall of CSO Basin 20 will be removed and combined sewage sent to CSO Basin 24. Council action is required to approve Enterprise Fund Rates in order to fully fund this project.

### Maintenance:

Maintenance of capital facilities, buildings and infrastructure has an impact on a Department's operating budget, and thus routine maintenance costs for new and ongoing projects are identified in the table below.

	2014	2015	2016	2017	2018	2019	Total
Expected Annual Maintenance	\$0	\$0	\$0	\$0	\$0	\$0	\$0

# CSO Basin 20 Improvements

WWM-2012-82

### Spending:

Project Phase	Spending To Date	Estimated Spending							
	Date	2014	2015	2016	2017	2018	2019	6-Year Total	
Construction	\$0	\$2,820,000	\$0	\$0	\$0	\$0	\$0	\$2,820,000	\$2,820,000
Total	\$0	\$2,820,000	\$0	\$0	\$0	\$0	\$0	\$2,820,000	\$2,820,000

### **Funding:**

Funding Name	Source	Status*	Funding to Date			Estimated Funding					
			Date	2014	2015	2016	2017	2018	2019	Total	
Ecology SRF Loan	State	Identified	\$0	\$2,820,000	\$0	\$0	\$0	\$0	\$0	\$2,820,000	
Total			\$0	\$2,820,000	\$0	\$0	\$0	\$0	\$0	\$2,820,000	

<sup>\*</sup>Status definitions:

- Unidentified: Funding source has not yet been determined
- Identified: Funding source has been found, but not yet requested
- Applied: Grant or loan application has been submitted, or budget has been requested
- Awarded: Grant or loan has been offered but the contract has not yet been signed or budget has not yet been approved by Council
- Encumbered: Project contract has been signed and funds have been allocated to spend on the project

# **CSO Basin 24 Improvements**

WWM-2012-90

### **Executive Summary:**

Design and construct a storage facility for CSO Basin 24.

### **Project Justification:**

This project will identify, design and construct a storage facility for CSO Basin 24 and 25 to meet Department of Ecology regulations. This facility will be located in the downtown area. The purpose of this project is to meet Ecology to reduce the discharge of untreated sewage to the Spokane River by storing peak combined sewage flows while more intensively managing flow rates to the RPWRF.

### Location:

Other Location

Glover Field

### **Project Status:**

Active

Pre-design is underway. Design is anticipated to begin in 2016.

### **External Factors:**

Storage will be constructed in coordination with CSO Basin 26. Council action is required to approve Enterprise Fund Rates in order to fully fund this project.

### Maintenance:

Maintenance of capital facilities, buildings and infrastructure has an impact on a Department's operating budget, and thus routine maintenance costs for new and ongoing projects are identified in the table below.

	2014	2015	2016	2017	2018	2019	Total
Expected Annual Maintenance	\$0	\$0	\$0	\$0	\$0	\$0	\$0

# CSO Basin 24 Improvements

WWM-2012-90

### Spending:

Project Phase	Spending To				Estimated Spen	ding			Total
	Date	2014	2015	2016	2017	2018	2019	6-Year Total	
Construction	\$0	\$0	\$0	\$11,749,900	\$11,749,900	\$0	\$0	\$23,499,800	\$23,499,800
Design	\$0	\$1,021,700	\$1,021,700	\$0	\$0	\$0	\$0	\$2,043,400	\$2,043,400
Total	\$0	\$1,021,700	\$1,021,700	\$11,749,900	\$11,749,900	\$0	\$0	\$25,543,200	\$25,543,200

### **Funding:**

Funding Name	Source	Status*	Funding to Date			ļ	Estimated Fundi	ng		
			Date	2014	2015	2016	2017	2018	2019	Total
Enterprise Fund Rates	Local	Identified	\$0	\$1,021,700	\$1,021,700	\$11,749,900	\$11,749,900	\$0	\$0	\$25,543,200
Total			\$0	\$1,021,700	\$1,021,700	\$11,749,900	\$11,749,900	\$0	\$0	\$25,543,200

<sup>\*</sup>Status definitions:

- Unidentified: Funding source has not yet been determined
- Identified: Funding source has been found, but not yet requested
- Applied: Grant or loan application has been submitted, or budget has been requested
- Awarded: Grant or loan has been offered but the contract has not yet been signed or budget has not yet been approved by Council
- Encumbered: Project contract has been signed and funds have been allocated to spend on the project

# CSO Basin 24 Small Tanks on High Drive

WWM-2013-117

### **Executive Summary:**

Construct 5 small combined sewer overflow tanks to reduce untreated discharge to the Spokane River.

### **Project Justification:**

These are 5 sub-basins within CSO Basin 24 that are directly connected to the South Manito Combined Relief Sewer. The Manito Combined Relief Sewer also serves CSO Basin 20. Model Analysis indicated that during wet weather loads, the upper and Manito trunks would become surcharged. The 5 small tanks will mitigate that surcharging and prevent overflows to the Spokane River.

### Location:

Other Location

High Drive between 37th and Hatch.

### **Project Status:**

Active

The project is currently in design.

### **External Factors:**

Construction on High Drive during 2014. Council action is required to approve Enterprise Fund Rates in order to fully fund this project.

### Maintenance:

Maintenance of capital facilities, buildings and infrastructure has an impact on a Department's operating budget, and thus routine maintenance costs for new and ongoing projects are identified in the table below.

	2014	2015	2016	2017	2018	2019	Total
Expected Annual Maintenance	\$0	\$0	\$0	\$0	\$0	\$0	\$0

# CSO Basin 24 Small Tanks on High Drive

WWM-2013-117

### Spending:

Project Phase Spending To Estimated Spending Date									Total
	Date	2014	2015	2016	2017	2018	2019	6-Year Total	
Construction	\$0	\$1,689,600	\$0	\$0	\$0	\$0	\$0	\$1,689,600	\$1,689,600
Total	\$0	\$1,689,600	\$0	\$0	\$0	\$0	\$0	\$1,689,600	\$1,689,600

### **Funding:**

Funding Name	Source	Status*	Funding to Date	Estimated Funding						
		Date	2014	2015	2016	2017	2018	2019	Total	
Enterprise Fund Rates	Local	Identified	\$0	\$1,689,600	\$0	\$0	\$0	\$0	\$0	\$1,689,600
Total			\$0	\$1,689,600	\$0	\$0	\$0	\$0	\$0	\$1,689,600

<sup>\*</sup>Status definitions:

- Unidentified: Funding source has not yet been determined
- Identified: Funding source has been found, but not yet requested
- Applied: Grant or loan application has been submitted, or budget has been requested
- Awarded: Grant or loan has been offered but the contract has not yet been signed or budget has not yet been approved by Council
- Encumbered: Project contract has been signed and funds have been allocated to spend on the project

# **CSO Basin 26 Improvements**

WWM-2012-87

### **Executive Summary:**

Design and construction a storage facility for CSO Basin 26 as part of the BIG 3.

### **Project Justification:**

This project will design and construct the primary storage facility for CSO Basin 26 to meet Department of Ecology regulations. The purpose of this project is to meet Ecology regulations to reduce the discharge of untreated sewage to the Spokane River by storing peak combined sewage flows while more intensively managing flow rates to the RPWRF.

### Location:

Other Location

Glover Field

### **Project Status:**

Active

Design on the project is in progress.

### **External Factors:**

CSO Basin 26 construction needs to be coordinated with CSO Basin 24. Council action is required to approve Enterprise Fund Rates in order to fully fund this project.

### Maintenance:

Maintenance of capital facilities, buildings and infrastructure has an impact on a Department's operating budget, and thus routine maintenance costs for new and ongoing projects are identified in the table below.

	2014	2015	2016	2017	2018	2019	Total
Expected Annual Maintenance	\$0	\$0	\$0	\$0	\$0	\$0	\$0

# CSO Basin 26 Improvements

WWM-2012-87

### Spending:

Project Phase	Spending To	Estimated Spending								
	Date	2014	2015	2016	2017	2018	2019	6-Year Total		
Construction	\$0	\$0	\$8,047,873	\$8,047,873	\$0	\$0	\$0	\$16,095,746	\$16,095,746	
Design	\$699,815	\$1,399,630	\$0	\$0	\$0	\$0	\$0	\$1,399,630	\$2,099,445	
Total	\$699,815	\$1,399,630	\$8,047,873	\$8,047,873	\$0	\$0	\$0	\$17,495,376	\$18,195,191	

### **Funding:**

Funding Name	Source	Status*	Funding to	Estimated Funding								
			Date	2014	2015	2016	2017	2018	2019	Total		
Ecology SRF Loan	State	Awarded	\$0	\$1,195,000	\$0	\$0	\$0	\$0	\$0	\$1,195,000		
Enterprise Fund Rates	Local	Identified	\$699,815	\$204,630	\$8,047,873	\$8,047,873	\$0	\$0	\$0	\$17,000,191		
Total			\$699,815	\$1,399,630	\$8,047,873	\$8,047,873	\$0	\$0	\$0	\$18,195,191		

<sup>\*</sup>Status definitions:

- Unidentified: Funding source has not yet been determined
- Identified: Funding source has been found, but not yet requested
- Applied: Grant or loan application has been submitted, or budget has been requested
- Awarded: Grant or loan has been offered but the contract has not yet been signed or budget has not yet been approved by Council
- Encumbered: Project contract has been signed and funds have been allocated to spend on the project

# **CSO Basin 33 Improvements**

WWM-2012-77

### **Executive Summary:**

Design and construct storage for CSO Basin 33.

### **Project Justification:**

The purpose of this project is to meet Ecology regulations to reduce the discharge of untreated sewage to the Spokane River to one discharge per year using a 20 year moving average. To meet this regulation, flow stormwater peak combined sewage flows will be stored and gradually sent to the RPWRF.

### Location:

Other Location

Near 2nd Avenue and Perry Street

### **Project Status:**

Active

Construction is scheduled to begin in 2017.

### **External Factors:**

CSO Basin 33 has one of the six largest discharges by volume to the Spokane River and is being prioritized in the Integrated Plan. Council action is required to approve Enterprise Fund Rates in order to fully fund this project.

### Maintenance:

Maintenance of capital facilities, buildings and infrastructure has an impact on a Department's operating budget, and thus routine maintenance costs for new and ongoing projects are identified in the table below.

	2014	2015	2016	2017	2018	2019	Total
Expected Annual Maintenance	\$0	\$0	\$0	\$0	\$0	\$0	\$0

# CSO Basin 33 Improvements

WWM-2012-77

### Spending:

Project Phase	Spending To	pending To Estimated Spending ate							
	Date	2014	2015	2016	2017	2018	2019	6-Year Total	
Construction	\$0	\$0	\$9,266,100	\$11,759,840	\$7,249,400	\$0	\$0	\$28,275,340	\$28,275,340
Total	\$0	\$0	\$9,266,100	\$11,759,840	\$7,249,400	\$0	\$0	\$28,275,340	\$28,275,340

### **Funding:**

Funding Name	Source	Status*	Funding to Date	Estimated Funding								
			Date	2014	2015	2016	2017	2018	2019	Total		
Enterprise Fund Rates	Local	Identified	\$0	\$0	\$9,266,100	\$11,759,840	\$7,249,400	\$0	\$0	\$28,275,340		
Total			\$0	\$0	\$9,266,100	\$11,759,840	\$7,249,400	\$0	\$0	\$28,275,340		

<sup>\*</sup>Status definitions:

- Unidentified: Funding source has not yet been determined
- Identified: Funding source has been found, but not yet requested
- Applied: Grant or loan application has been submitted, or budget has been requested
- Awarded: Grant or loan has been offered but the contract has not yet been signed or budget has not yet been approved by Council
- Encumbered: Project contract has been signed and funds have been allocated to spend on the project

# CSO Basin 34-1 (Playfair) Improvements

WWM-2012-80

### **Executive Summary:**

This project will monitor and evaluate future storage or infiltration to meet regulations. After construction of CSO 34-2 and CSO 34-3, the overflows from CSO Basin 34 will be monitored and evaluated to determine facilities that will be needed.

### **Project Justification:**

The purpose of this project is to meet Ecology regulations to reduce the discharge of untreated sewage to the Spokane River to one overflow per year using a 20 year moving average.

### Location:

Other Location

Playfair

### **Project Status:**

Active

This project will follow construction of CSO 34-2 and CSO 34-3

### **External Factors:**

Pending construction and operation of CSO 34-2 and CSO 34-3. Council action is required to approve Enterprise Fund Rates in order to fully fund this project.

### Maintenance:

Maintenance of capital facilities, buildings and infrastructure has an impact on a Department's operating budget, and thus routine maintenance costs for new and ongoing projects are identified in the table below.

	2014	2015	2016	2017	2018	2019	Total
Expected Annual Maintenance	\$0	\$0	\$0	\$0	\$0	\$0	\$0

# CSO Basin 34-1 (Playfair) Improvements

WWM-2012-80

### Spending:

Project Phase	Spending To Date	Estimated Spending									
	Date	2014	2015	2016	2017	2018	2019	6-Year Total			
Planning	\$0	\$0	\$0	\$0	\$0	\$500,000	\$500,000	\$1,000,000	\$1,000,000		
Total	\$0	\$0	\$0	\$0	\$0	\$500,000	\$500,000	\$1,000,000	\$1,000,000		

### **Funding:**

Funding Name	Source	Status*	Funding to Date				Estimated Fundi	ng		
		Date	2014	2015	2016	2017	2018	2019	Total	
Ecology SRF Loan	Local	Awarded	\$0	\$0	\$0	\$0	\$0	\$500,000	\$500,000	\$1,000,000
Total			\$0	\$0	\$0	\$0	\$0	\$500,000	\$500,000	\$1,000,000

### \*Status definitions:

- Unidentified: Funding source has not yet been determined
- Identified: Funding source has been found, but not yet requested
- Applied: Grant or loan application has been submitted, or budget has been requested
- Awarded: Grant or loan has been offered but the contract has not yet been signed or budget has not yet been approved by Council
- Encumbered: Project contract has been signed and funds have been allocated to spend on the project

# **CSO Reduction Plan Update**

WWM-2012-251

### **Executive Summary:**

The CSO Reduction Plan will be updated as part of the Integrated Strategy

### **Project Justification:**

The City's Combined Sewer Overflow (CSO) Reduction Plan is updated every five years. The 2005 update was achieved as an amendment based on memorandums prepared by City staff and the PMO. The 2005 update was approved by Ecology. The next update is scheduled after the NPDES permit is renewed.

### Location:

Other Location

City wide

### **Project Status:**

Active

Planned as part of the Integrated Strategy

### **External Factors:**

Council action is required to approve Enterprise Fund Rates in order to fully fund this project.

### Maintenance:

Maintenance of capital facilities, buildings and infrastructure has an impact on a Department's operating budget, and thus routine maintenance costs for new and ongoing projects are identified in the table below.

	2014	2015	2016	2017	2018	2019	Total
Expected Annual Maintenance	\$0	\$0	\$0	\$0	\$0	\$0	\$0

# **CSO Reduction Plan Update**

WWM-2012-251

## Spending:

Project Phase	Spending To		Estimated Spending									
	Date	2014	2015	2016	2017	2018	2019	6-Year Total				
Planning	\$0	\$100,000	\$0	\$0	\$0	\$0	\$0	\$100,000	\$100,000			
Total	\$0	\$100,000	\$0	\$0	\$0	\$0	\$0	\$100,000	\$100,000			

## Funding:

Funding Name	Source	Status*	Funding to Date	Estimated Funding							
		Date	2014	2015	2016	2017	2018	2019	Total		
Enterprise Fund Rates	Local	Identified	\$0	\$100,000	\$0	\$0	\$0	\$0	\$0	\$100,000	
Total			\$0	\$100,000	\$0	\$0	\$0	\$0	\$0	\$100,000	

<sup>\*</sup>Status definitions:

- Unidentified: Funding source has not yet been determined
- Identified: Funding source has been found, but not yet requested
- Applied: Grant or loan application has been submitted, or budget has been requested
- Awarded: Grant or loan has been offered but the contract has not yet been signed or budget has not yet been approved by Council
- Encumbered: Project contract has been signed and funds have been allocated to spend on the project

## **Integrated Plan Basins Improvements**

WWM-2013-120

### **Executive Summary:**

Integrated planning will evaluate areas throughout the City where funds can be maximized to solve multiple problems (i.e. stormwater, streets and water instead of solely stormwater).

### **Project Justification:**

This project will remove untreated discharges to the Spokane River and make much needed infrastructure improvements throughout the City.

### Location:

Other Location

City wide

### **Project Status:**

Active

This project is currently in the planning stages.

### **External Factors:**

Council action is required to approve Enterprise Fund Rates in order to fully fund this project.

### Maintenance:

Maintenance of capital facilities, buildings and infrastructure has an impact on a Department's operating budget, and thus routine maintenance costs for new and ongoing projects are identified in the table below.

	2014	2015	2016	2017	2018	2019	Total
Expected Annual Maintenance	\$0	\$0	\$0	\$0	\$0	\$0	\$0

# Integrated Plan Basins Improvements

WWM-2013-120

## Spending:

Project Phase	Spending To				Estimated Spen	ding			Total
	Date	2014	2015	2016	2017	2018	2019	6-Year Total	
Construction	\$0	\$2,700,000	\$3,600,000	\$6,600,000	\$13,500,000	\$7,000,000	\$5,300,000	\$38,700,000	\$38,700,000
Design	\$0	\$550,000	\$650,000	\$650,000	\$3,500,000	\$400,000	\$300,000	\$6,050,000	\$6,050,000
Total	\$0	\$3,250,000	\$4,250,000	\$7,250,000	\$17,000,000	\$7,400,000	\$5,600,000	\$44,750,000	\$44,750,000

## **Funding:**

Funding Name	Source	Status*	Funding to Date			E	stimated Fundi	ng		
			Date	2014	2015	2016	2017	2018	2019	Total
Ecology SRF Loan	State	Awarded	\$0	\$550,000	\$650,000	\$650,000	\$3,500,000	\$400,000	\$300,000	\$6,050,000
Enterprise Fund Rates	Local	Identified	\$0	\$2,700,000	\$3,600,000	\$6,600,000	\$13,500,000	\$7,000,000	\$5,300,000	\$38,700,000
Total			\$0	\$3,250,000	\$4,250,000	\$7,250,000	\$17,000,000	\$7,400,000	\$5,600,000	\$44,750,000

<sup>\*</sup>Status definitions:

- Unidentified: Funding source has not yet been determined
- Identified: Funding source has been found, but not yet requested
- Applied: Grant or loan application has been submitted, or budget has been requested
- · Awarded: Grant or loan has been offered but the contract has not yet been signed or budget has not yet been approved by Council
- Encumbered: Project contract has been signed and funds have been allocated to spend on the project

## Remaining CSO Basin Flow Control

WWM-2013-179

### **Executive Summary:**

Design and construct flow control facilities for CSO Basins 07,14,15,23, and 41.

## **Project Justification:**

This project will identify, design and construct facilities to control flow to the Spokane River for the smaller CSO Basins. The facilities will meet the Department of Ecology regulations to reduce the discharge of untreated sewage to the Spokane River.

### Location:

Other Location

CSO Basin 07, CSO Basin 14-15, CSO Basin 23, CSO Basin 41

### **Project Status:**

Active

The method to control overflows to the Spokane River will be determined as part of the Integrated Plan, scheduled for completion by December 31, 2013.

### **External Factors:**

Completion of the Clean Water Integrated Plan. Council action is required to approve Enterprise Fund Rates in order to fully fund this project.

### **Maintenance:**

Maintenance of capital facilities, buildings and infrastructure has an impact on a Department's operating budget, and thus routine maintenance costs for new and ongoing projects are identified in the table below.

	2014	2015	2016	2017	2018	2019	Total
Expected Annual Maintenance	\$0	\$0	\$0	\$0	\$0	\$0	\$0

# Remaining CSO Basin Flow Control

WWM-2013-179

## Spending:

Project Phase	Spending To		Estimated Spending								
	Date	2014	2015	2016	2017	2018	2019	6-Year Total			
Construction	\$0	\$0	\$1,370,000	\$6,098,000	\$6,634,000	\$0	\$0	\$14,102,000	\$14,102,000		
Design	\$0	\$90,000	\$586,000	\$678,000	\$0	\$0	\$0	\$1,354,000	\$1,354,000		
Total	\$0	\$90,000	\$1,956,000	\$6,776,000	\$6,634,000	\$0	\$0	\$15,456,000	\$15,456,000		

## **Funding:**

Funding Name	Source	Status*	Funding to Date				Estimated Fundi	ng		
			Date	2014	2015	2016	2017	2018	2019	Total
Enterprise Fund Rates	Local	Identified	\$0	\$90,000	\$1,956,000	\$6,776,000	\$6,634,000	\$0	\$0	\$15,456,000
Total			\$0	\$90,000	\$1,956,000	\$6,776,000	\$6,634,000	\$0	\$0	\$15,456,000

<sup>\*</sup>Status definitions:

- Unidentified: Funding source has not yet been determined
- Identified: Funding source has been found, but not yet requested
- Applied: Grant or loan application has been submitted, or budget has been requested
- Awarded: Grant or loan has been offered but the contract has not yet been signed or budget has not yet been approved by Council
- Encumbered: Project contract has been signed and funds have been allocated to spend on the project

## Digester 4 & 5 heating upgrade and Headworks odor control

WWM-2013-125

### **Executive Summary:**

This project provides a closed-loop primary heating system for the egg-shaped digesters.

## **Project Justification:**

Steam lances are currently used for heating the contents of the egg-shaped digesters. The steam is injected directly into the sludge, which is effective but less energy-efficient than closed-loop systems. This project will install a closed-loop system for heating the solids before they enter the digesters. Operating a closed-loop heated feed system provides greater operational flexibility for the digesters and extends the service life of the steam generation equipment. Installing this system retains the steam lances to serve as a secondary heating system, which increases reliability.

### Location:

Other Location

**RPWRF** 

### **Project Status:**

Active

Design will begin in 2017

### **External Factors:**

Council action is required to approve Enterprise Fund Rates in order to fully fund this project.

### **Maintenance:**

Maintenance of capital facilities, buildings and infrastructure has an impact on a Department's operating budget, and thus routine maintenance costs for new and ongoing projects are identified in the table below.

	2014	2015	2016	2017	2018	2019	Total
Expected Annual Maintenance	\$0	\$0	\$0	\$0	\$0	\$0	\$0

# Digester 4 & 5 heating upgrade and Headworks odor control

WWM-2013-125

## Spending:

Project Phase	Spending To				Estimated Spen	ding			Total
	Date	2014	2015	2016	2017	2018	2019	6-Year Total	
Construction	\$0	\$0	\$0	\$0	\$0	\$1,000,000	\$2,400,000	\$3,400,000	\$3,400,000
Design	\$0	\$0	\$0	\$0	\$600,000	\$0	\$0	\$600,000	\$600,000
Total	\$0	\$0	\$0	\$0	\$600,000	\$1,000,000	\$2,400,000	\$4,000,000	\$4,000,000

## **Funding:**

Funding Name	Source	Status*	Funding to Date				Estimated Fundi	ng		
			Date	2014	2015	2016	2017	2018	2019	Total
Enterprise Fund Rates	Local	Identified	\$0	\$0	\$0	\$0	\$600,000	\$1,000,000	\$2,400,000	\$4,000,000
Total			\$0	\$0	\$0	\$0	\$600,000	\$1,000,000	\$2,400,000	\$4,000,000

<sup>\*</sup>Status definitions:

- Unidentified: Funding source has not yet been determined
- Identified: Funding source has been found, but not yet requested
- Applied: Grant or loan application has been submitted, or budget has been requested
- Awarded: Grant or loan has been offered but the contract has not yet been signed or budget has not yet been approved by Council
- Encumbered: Project contract has been signed and funds have been allocated to spend on the project

# General Infrastructure Replacements

WWM-2012-445

### **Executive Summary:**

This program provides funding to perform general infrastructure replacements that are not identified in the Six Year Sewer Construction Plan.

### **Project Justification:**

The project is necessary to enable Waste Water to react to minor infrastructure needs as they arise.

### Location:

Other Location

Riverside Park Water Reclamation Facility

## **Project Status:**

Active

On-going

### **External Factors:**

Council action is required to approve Enterprise Fund Rates in order to fully fund this project.

### Maintenance:

Maintenance of capital facilities, buildings and infrastructure has an impact on a Department's operating budget, and thus routine maintenance costs for new and ongoing projects are identified in the table below.

	2014	2015	2016	2017	2018	2019	Total
Expected Annual Maintenance	\$0	\$0	\$0	\$0	\$0	\$0	\$0

# General Infrastructure Replacements

WWM-2012-445

## Spending:

Project Phase	Spending To	Estimated Spending									
	Date	2014	2015	2016	2017	2018	2019	6-Year Total			
Purchases	\$0	\$200,000	\$200,000	\$200,000	\$200,000	\$200,000	\$200,000	\$1,200,000	\$1,200,000		
Total	\$0	\$200,000	\$200,000	\$200,000	\$200,000	\$200,000	\$200,000	\$1,200,000	\$1,200,000		

## Funding:

Funding Name	Source	Status*	Funding to Date				Estimated Fundi	ng		
			Date	2014	2015	2016	2017	2018	2019	Total
Enterprise Fund Rates	State	Encumbered	\$0	\$200,000	\$200,000	\$200,000	\$200,000	\$200,000	\$200,000	\$1,200,000
Total			\$0	\$200,000	\$200,000	\$200,000	\$200,000	\$200,000	\$200,000	\$1,200,000

<sup>\*</sup>Status definitions:

- Unidentified: Funding source has not yet been determined
- Identified: Funding source has been found, but not yet requested
- Applied: Grant or loan application has been submitted, or budget has been requested
- Awarded: Grant or loan has been offered but the contract has not yet been signed or budget has not yet been approved by Council
- Encumbered: Project contract has been signed and funds have been allocated to spend on the project

## **RPWRF-PMO Administration and Management**

WWM-2012-134

### **Executive Summary:**

PMO planning efforts guide the implementation of the facility improvements.

## **Project Justification:**

PMO planning efforts guide the implementation of the facility improvements including odor control, permitting, aesthetics, treatment processes, and plant-wide infrastructure. 'PMO' stands for Project Management Office, and it includes program administration, management, and planning for Water Quality Improvement Program upgrades at the City's Riverside Park Water Reclamation Facility (RPWRF). In addition to capital project implementation, process consulting and plant engineering, the PMO provides planning, organization, scheduling, budgeting, staffing, accounting, invoicing, documentation, record retention, status reporting, office management and, when requested, public outreach for all the improvements and upgrades at the RPWRF. Included in their activities are sub consultant administration and management as well as construction administration and management, including safety management.

### Location:

Other Location

RPWRF 4401 N. A.L. White Parkway

### **Project Status:**

Active

This is an ongoing project.

### **External Factors:**

Council action is required to approve Enterprise Fund Rates in order to fully fund this project.

### Maintenance:

Maintenance of capital facilities, buildings and infrastructure has an impact on a Department's operating budget, and thus routine maintenance costs for new and ongoing projects are identified in the table below.

	2014	2015	2016	2017	2018	2019	Total
Expected Annual Maintenance	\$0	\$0	\$0	\$0	\$0	\$0	\$0

# **RPWRF-PMO Administration and Management**

WWM-2012-134

## Spending:

Project Phase	Spending To	Estimated Spending									
	Date	2014	2015	2016	2017	2018	2019	6-Year Total			
Construction	\$2,199,000	\$776,000	\$776,000	\$776,000	\$364,000	\$0	\$0	\$2,692,000	\$4,891,000		
Total	\$2,199,000	\$776,000	\$776,000	\$776,000	\$364,000	\$0	\$0	\$2,692,000	\$4,891,000		

## **Funding:**

Funding Name	Source	Status*	Funding to Date	Estimated Funding								
		Date	2014	2015	2016	2017	2018	2019	Total			
Enterprise Fund Rates	Local	Identified	\$2,199,000	\$776,000	\$776,000	\$776,000	\$364,000	\$0	\$0	\$4,891,000		
Total			\$2,199,000	\$776,000	\$776,000	\$776,000	\$364,000	\$0	\$0	\$4,891,000		

<sup>\*</sup>Status definitions:

- Unidentified: Funding source has not yet been determined
- Identified: Funding source has been found, but not yet requested
- Applied: Grant or loan application has been submitted, or budget has been requested
- Awarded: Grant or loan has been offered but the contract has not yet been signed or budget has not yet been approved by Council
- Encumbered: Project contract has been signed and funds have been allocated to spend on the project

## 1. Plant Standby Power Upgrade

WWM-2012-112

### **Executive Summary:**

Upgrades a standby generator and installs new switches to allow remote switching in case of a power outage.

## **Project Justification:**

This project upgrades the existing east end standby generator and installs new switches on the two Avista power feeds to allow remote switching in case of a power outage. New switches will be provided to meet reliability and redundancy requirements of the NPDES permit. The standby generator addresses life, safety, headworks and disinfection processes.

### Location:

Other Location

RPWRF 4401 N. A.L. White Parkway

### **Project Status:**

Active

Design will begin in 2012.

### **External Factors:**

Council action is required to approve Enterprise Fund Rates in order to fully fund this project.

### Maintenance:

Maintenance of capital facilities, buildings and infrastructure has an impact on a Department's operating budget, and thus routine maintenance costs for new and ongoing projects are identified in the table below.

	2014	2015	2016	2017	2018	2019	Total
Expected Annual Maintenance	\$0	\$0	\$0	\$0	\$0	\$0	\$0

# 1. Plant Standby Power Upgrade

WWM-2012-112

## Spending:

Project Phase	Spending To		Estimated Spending									
	Date	2014	2015	2016	2017	2018	2019	6-Year Total				
Construction	\$452,000	\$824,000	\$71,000	\$0	\$0	\$0	\$0	\$895,000	\$1,347,000			
Total	\$452,000	\$824,000	\$71,000	\$0	\$0	\$0	\$0	\$895,000	\$1,347,000			

## **Funding:**

Funding Name	Source	Status*	Funding to Date				Estimated Fundi	ng		
		Date	2014	2015	2016	2017	2018	2019	Total	
Enterprise Fund Rates	Local	Identified	\$452,000	\$824,000	\$71,000	\$0	\$0	\$0	\$0	\$1,347,000
Total			\$452,000	\$824,000	\$71,000	\$0	\$0	\$0	\$0	\$1,347,000

<sup>\*</sup>Status definitions:

- Unidentified: Funding source has not yet been determined
- Identified: Funding source has been found, but not yet requested
- Applied: Grant or loan application has been submitted, or budget has been requested
- Awarded: Grant or loan has been offered but the contract has not yet been signed or budget has not yet been approved by Council
- Encumbered: Project contract has been signed and funds have been allocated to spend on the project

# 3. Digester Gas Compressor Room

WWM-2012-116

### **Executive Summary:**

Once solids are removed from the wastewater, they must be treated to the standards for biosolids reuse. The solids at the RPWRF are pumped to egg shaped digesters and are digested. Solids digestion generates methane gas as a byproduct and the gas line is collected and compressed for use in either heating the solids or for steam generation. The existing gas compressor room has been in service approximately 30 years with some improvements during that time. This project will upgrade equipment to allow the safe collection of the methane gas and safe operation of the system.

### **Project Justification:**

This project will increase the safety and efficiency of the methane collection system.

### Location:

Other Location

RPWRF 4401 N. A.L. White Parkway

### **Project Status:**

Active

Construction started on the project in 2012 and will continue through 2014.

### **External Factors:**

Council action is required to approve Enterprise Fund Rates in order to fully fund this project.

### Maintenance:

Maintenance of capital facilities, buildings and infrastructure has an impact on a Department's operating budget, and thus routine maintenance costs for new and ongoing projects are identified in the table below.

	2014	2015	2016	2017	2018	2019	Total
Expected Annual Maintenance	\$0	\$0	\$0	\$0	\$0	\$0	\$0

# 3. Digester Gas Compressor Room

WWM-2012-116

## Spending:

Project Phase	Spending To Date	Estimated Spending									
	Date	2014	2015	2016	2017	2018	2019	6-Year Total			
Construction	\$1,197,000	\$2,182,000	\$187,000	\$0	\$0	\$0	\$0	\$2,369,000	\$3,566,000		
Total	\$1,197,000	\$2,182,000	\$187,000	\$0	\$0	\$0	\$0	\$2,369,000	\$3,566,000		

## **Funding:**

Funding Name	Source	Status*	Funding to Date				Estimated Fundi	ng		
			Date	2014	2015	2016	2017	2018	2019	Total
Enterprise Fund Rates	Local	Identified	\$1,197,000	\$2,182,000	\$187,000	\$0	\$0	\$0	\$0	\$3,566,000
Total			\$1,197,000	\$2,182,000	\$187,000	\$0	\$0	\$0	\$0	\$3,566,000

<sup>\*</sup>Status definitions:

- Unidentified: Funding source has not yet been determined
- Identified: Funding source has been found, but not yet requested
- Applied: Grant or loan application has been submitted, or budget has been requested
- Awarded: Grant or loan has been offered but the contract has not yet been signed or budget has not yet been approved by Council
- Encumbered: Project contract has been signed and funds have been allocated to spend on the project

# 6. Gravity Belt Thickeners 5&6

WWM-2012-119

### **Executive Summary:**

Construct two additional Gravity Belt Thickeners (GBTs) to remove water from sludge prior to digestion.

## **Project Justification:**

Gravity Belt Thickeners (GBTs) reduce the volume of sludge prior to digestion by removing water. Two additional GBTs are needed to meet the increasing solids treatment demand. The purpose of this project is to improve sludge digestion to meet the NPDES permit requirements.

### Location:

Other Location

RPWRF 4401 N. A.L. White Parkway

### **Project Status:**

Active

Construction will start on the project in 2013.

### **External Factors:**

Council action is required to approve Enterprise Fund Rates in order to fully fund this project.

### Maintenance:

Maintenance of capital facilities, buildings and infrastructure has an impact on a Department's operating budget, and thus routine maintenance costs for new and ongoing projects are identified in the table below.

	2014	2015	2016	2017	2018	2019	Total
Expected Annual Maintenance	\$0	\$0	\$0	\$0	\$0	\$0	\$0

# 6. Gravity Belt Thickeners 5&6

WWM-2012-119

## Spending:

Project Phase	Spending To Date	ing To Estimated Spending								
	Date	2014	2015	2016	2017	2018	2019	6-Year Total		
Construction	\$863,000	\$1,574,000	\$135,000	\$0	\$0	\$0	\$0	\$1,709,000	\$2,572,000	
Total	\$863,000	\$1,574,000	\$135,000	\$0	\$0	\$0	\$0	\$1,709,000	\$2,572,000	

## **Funding:**

Funding Name	Source	Status*	Funding to				Estimated Fundi	ng		
		Date	2014	2015	2016	2017	2018	2019	Total	
Enterprise Fund Rates	Local	Identified	\$863,000	\$1,574,000	\$135,000	\$0	\$0	\$0	\$0	\$2,572,000
Total			\$863,000	\$1,574,000	\$135,000	\$0	\$0	\$0	\$0	\$2,572,000

<sup>\*</sup>Status definitions:

- Unidentified: Funding source has not yet been determined
- Identified: Funding source has been found, but not yet requested
- Applied: Grant or loan application has been submitted, or budget has been requested
- Awarded: Grant or loan has been offered but the contract has not yet been signed or budget has not yet been approved by Council
- Encumbered: Project contract has been signed and funds have been allocated to spend on the project

## Disinfection Building heating improvements

WWM-2013-122

### **Executive Summary:**

Install steam heat vs. electric resistance heat in Disinfection Building.

## **Project Justification:**

This project upgrades the disinfection building heating system for energy efficiency and safety. Heating units using steam generated from digester gas will be installed instead of electric heaters to reduce reliance on purchased electricity or natural gas. This project also facilitates management of plant-wide electrical loads and enhances safety by avoiding the use of combustion-style space heaters.

$\sim$	ca	***	$\sim$	n	•

Other Location

**RPWRF** 

### **Project Status:**

Active

Construction to begin in 2013

### **External Factors:**

Council action is required to approve Enterprise Fund Rates in order to fully fund this project.

### Maintenance:

Maintenance of capital facilities, buildings and infrastructure has an impact on a Department's operating budget, and thus routine maintenance costs for new and ongoing projects are identified in the table below.

	2014	2015	2016	2017	2018	2019	Total
Expected Annual Maintenance	\$0	\$0	\$0	\$0	\$0	\$0	\$0

# Disinfection Building heating improvements

WWM-2013-122

## Spending:

Project Phase	Spending To		Estimated Spending								
	Date	2014	2015	2016	2017	2018	2019	6-Year Total			
Construction	\$0	\$248,000	\$21,000	\$0	\$0	\$0	\$0	\$269,000	\$269,000		
Total	\$0	\$248,000	\$21,000	\$0	\$0	\$0	\$0	\$269,000	\$269,000		

## Funding:

Funding Name	Source	Status*	Funding to Date				Estimated Fundi	ng		
		Date	2014	2015	2016	2017	2018	2019	Total	
Enterprise Fund Rates	Local	Identified	\$0	\$248,000	\$21,000	\$0	\$0	\$0	\$0	\$269,000
Total			\$0	\$248,000	\$21,000	\$0	\$0	\$0	\$0	\$269,000

<sup>\*</sup>Status definitions:

- Unidentified: Funding source has not yet been determined
- Identified: Funding source has been found, but not yet requested
- Applied: Grant or loan application has been submitted, or budget has been requested
- Awarded: Grant or loan has been offered but the contract has not yet been signed or budget has not yet been approved by Council
- Encumbered: Project contract has been signed and funds have been allocated to spend on the project

## Lubricant and oil storage and stormwater piping upgrades

WWM-2013-124

### **Executive Summary:**

Relocate and upgrade the lubricant and oil storage and retrofit the stormwater collection in existing paved area.

## **Project Justification:**

Flammable lubricants and oils are currently stored without spill control or fire suppression in a warehouse that contains many other combustible products and materials. This project provides a separate lube and oil storage facility that meets codes regarding fire safety and source control. The storm piping upgrade ensures on-site retention and treatment of runoff, which prevents the need for an Ecology Industrial Stormwater Permit.

### Location:

Other Location

**RPWRF** 

### **Project Status:**

Active

Construction will begin in 2013.

### **External Factors:**

Council action is required to approve Enterprise Fund Rates in order to fully fund this project.

### Maintenance:

Maintenance of capital facilities, buildings and infrastructure has an impact on a Department's operating budget, and thus routine maintenance costs for new and ongoing projects are identified in the table below.

	2014	2015	2016	2017	2018	2019	Total
Expected Annual Maintenance	\$0	\$0	\$0	\$0	\$0	\$0	\$0

# Lubricant and oil storage and stormwater piping upgrades

WWM-2013-124

## Spending:

Project Phase	Spending To	Estimated Spending								
	Date	2014	2015	2016	2017	2018	2019	6-Year Total		
Construction	\$0	\$493,000	\$42,000	\$0	\$0	\$0	\$0	\$535,000	\$535,000	
Total	\$0	\$493,000	\$42,000	\$0	\$0	\$0	\$0	\$535,000	\$535,000	

## Funding:

Funding Name	Source	Status*	Funding to Date				Estimated Fundi	ng		
		Date	2014	2015	2016	2017	2018	2019	Total	
Enterprise Fund Rates	Local	Identified	\$0	\$493,000	\$42,000	\$0	\$0	\$0	\$0	\$535,000
Total			\$0	\$493,000	\$42,000	\$0	\$0	\$0	\$0	\$535,000

<sup>\*</sup>Status definitions:

- Unidentified: Funding source has not yet been determined
- Identified: Funding source has been found, but not yet requested
- Applied: Grant or loan application has been submitted, or budget has been requested
- Awarded: Grant or loan has been offered but the contract has not yet been signed or budget has not yet been approved by Council
- Encumbered: Project contract has been signed and funds have been allocated to spend on the project

## Digester Facility #3 & Modifications to #4,#5

WWM-2012-126

### **Executive Summary:**

Construction of one additional approximately 2.8 million gallon digester. The new digester will be integrated into the digester gallery for operation.

### **Project Justification:**

This project will enhance operations, accommodate increased solids from the Next Level of Treatment, and provide redundancy to meet NPDES permit requirements.

### Location:

Other Location

RPWRF 4401 N. A.L. White Parkway

### **Project Status:**

Active

Site preparation construction is scheduled to start in 2013.

### **External Factors:**

Council action is required to approve Enterprise Fund Rates in order to fully fund this project.

### Maintenance:

Maintenance of capital facilities, buildings and infrastructure has an impact on a Department's operating budget, and thus routine maintenance costs for new and ongoing projects are identified in the table below.

	2014	2015	2016	2017	2018	2019	Total
Expected Annual Maintenance	\$0	\$0	\$0	\$0	\$0	\$0	\$0

# Digester Facility #3 & Modifications to #4,#5

WWM-2012-126

## Spending:

Project Phase	oject Phase Spending To Estimated Spending Date								
	Date	2014	2015	2016	2017	2018	2019	6-Year Total	
Construction	\$2,388,000	\$2,000,000	\$4,000,000	\$1,200,000	\$1,700,000	\$100,000	\$0	\$9,000,000	\$11,388,000
Total	\$2,388,000	\$2,000,000	\$4,000,000	\$1,200,000	\$1,700,000	\$100,000	\$0	\$9,000,000	\$11,388,000

## Funding:

Funding Name	Source	Status*	Funding to Date			ŀ	Estimated Fundi	ng		
			Date	2014	2015	2016	2017	2018	2019	Total
Enterprise Fund Rates	Local	Identified	\$2,388,000	\$2,000,000	\$4,000,000	\$1,200,000	\$1,700,000	\$100,000	\$0	\$11,388,000
Total			\$2,388,000	\$2,000,000	\$4,000,000	\$1,200,000	\$1,700,000	\$100,000	\$0	\$11,388,000

<sup>\*</sup>Status definitions:

- Unidentified: Funding source has not yet been determined
- Identified: Funding source has been found, but not yet requested
- Applied: Grant or loan application has been submitted, or budget has been requested
- Awarded: Grant or loan has been offered but the contract has not yet been signed or budget has not yet been approved by Council
- Encumbered: Project contract has been signed and funds have been allocated to spend on the project

## CEPT/HW Odor Control/Chemical Storage Facility

WWM-2012-129

### **Executive Summary:**

Chemically Enhanced Primary Treatment facility housing a pumping and chemical storage system, ducting, fans and a scrubber to reduce headworks odor. This project is necessary to reduce odors at the plant.

### **Project Justification:**

This project includes a Chemically Enhanced Primary Treatment facility housing a pumping and chemical storage system used to deliver alum and polymer into the wastewater flow stream to remove some phosphorus in the primary clarifiers. CEPT will improve phosphorus removal and enable the activated sludge treatment process to accommodate increased loading from growth and from next level of treatment. The facility will also provide additional maintenance garage space. The purpose of this project is to allow more efficient operation, and provide for more phosphorus removal relating to both Next Level of Treatment and growth. This project will reduce the odor emitted from the headworks building via ducting, fans and a scrubber. This project is necessary to reduce odors at the plant.

### Location:

Other Location

RPWRF 4401 N. A.L. White Parkway

### **Project Status:**

Active

Design is scheduled to begin in 2013 and construction is scheduled to begin in 2014.

### **External Factors:**

Needed for future upgrades at the RPWRF.Council action is required to approve Enterprise Fund Rates in order to fully fund this project.

#### Maintenance:

Maintenance of capital facilities, buildings and infrastructure has an impact on a Department's operating budget, and thus routine maintenance costs for new and ongoing projects are identified in the table below.

	2014	2015	2016	2017	2018	2019	Total
Expected Annual Maintenance	\$0	\$0	\$0	\$0	\$0	\$0	\$0

# CEPT/HW Odor Control/Chemical Storage Facility

WWM-2012-129

## Spending:

Project Phase	Spending To								
	Date	2014	2015	2016	2017	2018	2019	6-Year Total	
Construction	\$0	\$853,000	\$15,000	\$3,694,000	\$3,244,000	\$5,000	\$0	\$7,811,000	\$7,811,000
Total	\$0	\$853,000	\$15,000	\$3,694,000	\$3,244,000	\$5,000	\$0	\$7,811,000	\$7,811,000

## **Funding:**

Funding Name	Source	Status*	Funding to Date				Estimated Fundi	ng		
			Date	2014	2015	2016	2017	2018	2019	Total
Enterprise Fund Rates	Local	Identified	\$0	\$853,000	\$15,000	\$3,694,000	\$3,244,000	\$5,000	\$0	\$7,811,000
Total			\$0	\$853,000	\$15,000	\$3,694,000	\$3,244,000	\$5,000	\$0	\$7,811,000

<sup>\*</sup>Status definitions:

- Unidentified: Funding source has not yet been determined
- Identified: Funding source has been found, but not yet requested
- Applied: Grant or loan application has been submitted, or budget has been requested
- Awarded: Grant or loan has been offered but the contract has not yet been signed or budget has not yet been approved by Council
- Encumbered: Project contract has been signed and funds have been allocated to spend on the project

## Primary Clarifier No. 5

WWM-2012-131

### **Executive Summary:**

Construction of an additional primary clarifier.

## **Project Justification:**

This project includes a primary clarifier, solids pumping systems, yard piping and flow splitting for primary treatment. Primary clarifier No. 5 needs to be built before Next Level of Treatment. This project will provide redundancy in the primary treatment system to help remove phosphorus and will allow increased storm flow through primary and secondary treatment, reducing wet weather impacts at RPWRF.

### Location:

Other Location

RPWRF 4401 N. A.L. White Parkway

## **Project Status:**

Active

Design is scheduled to begin in 2013. Construction is scheduled to begin in 2014.

### **External Factors:**

Council action is required to approve Enterprise Fund Rates in order to fully fund this project.

### Maintenance:

Maintenance of capital facilities, buildings and infrastructure has an impact on a Department's operating budget, and thus routine maintenance costs for new and ongoing projects are identified in the table below.

	2014	2015	2016	2017	2018	2019	Total
Expected Annual Maintenance	\$0	\$0	\$0	\$0	\$0	\$0	\$0

# Primary Clarifier No. 5

WWM-2012-131

## Spending:

Project Phase	Spending To Date	Estimated Spending							
	Date	2014 2015 2016 2017 2018 2019 6-Year Total							
Construction	\$0	\$751,000	\$13,000	\$3,252,000	\$2,856,000	\$5,000	\$0	\$6,877,000	\$6,877,000
Total	\$0	\$751,000	\$13,000	\$3,252,000	\$2,856,000	\$5,000	\$0	\$6,877,000	\$6,877,000

## **Funding:**

Funding Name	Source	Status*	Funding to Date				Estimated Fundi	ng		
	Dat	Date	2014	2015	2016	2017	2018	2019	Total	
Enterprise Fund Rates	Local	Identified	\$0	\$751,000	\$13,000	\$3,252,000	\$2,856,000	\$5,000	\$0	\$6,877,000
Total			\$0	\$751,000	\$13,000	\$3,252,000	\$2,856,000	\$5,000	\$0	\$6,877,000

<sup>\*</sup>Status definitions:

- Unidentified: Funding source has not yet been determined
- Identified: Funding source has been found, but not yet requested
- Applied: Grant or loan application has been submitted, or budget has been requested
- Awarded: Grant or loan has been offered but the contract has not yet been signed or budget has not yet been approved by Council
- Encumbered: Project contract has been signed and funds have been allocated to spend on the project

## Solids Recycle Pump Station

WWM-2012-217

### **Executive Summary:**

Construct a pump station to pump solids to gravity belt thickener.

## **Project Justification:**

A new solids recycle pump station is needed to pump the gravity belt thickener and belt filter press filtrate to the headworks for chemically enhanced primary treatment to reduce the loading to the activated sludge process. The project involves the existing gravity thickener, a tank cover and odor control system, four new pumps in the DT Building, and 24" piping.

### Location:

Other Location

Riverside Park Water Reclamation Facility 4401 N. A.L. White Parkway

## **Project Status:**

Active

Design to begin in 2013.

### **External Factors:**

Council action is required to approve Enterprise Fund Rates in order to fully fund this project.

### Maintenance:

Maintenance of capital facilities, buildings and infrastructure has an impact on a Department's operating budget, and thus routine maintenance costs for new and ongoing projects are identified in the table below.

	2014	2015	2016	2017	2018	2019	Total
Expected Annual Maintenance	\$0	\$0	\$0	\$0	\$0	\$0	\$0

# Solids Recycle Pump Station

WWM-2012-217

## Spending:

Project Phase	Spending To Date	ng To Estimated Spending							
	Date	2014	2015	2016	2017	2018	2019	6-Year Total	
Construction	\$0	\$286,000	\$5,000	\$1,240,000	\$1,089,000	\$2,000	\$0	\$2,622,000	\$2,622,000
Total	\$0	\$286,000	\$5,000	\$1,240,000	\$1,089,000	\$2,000	\$0	\$2,622,000	\$2,622,000

## Funding:

Funding Name	Source	Status*	Funding to Date				Estimated Fundi	ng		
			Date	2014	2015	2016	2017	2018	2019	Total
Enterprise Fund Rates	Local	Identified	\$0	\$286,000	\$5,000	\$1,240,000	\$1,089,000	\$2,000	\$0	\$2,622,000
Total			\$0	\$286,000	\$5,000	\$1,240,000	\$1,089,000	\$2,000	\$0	\$2,622,000

<sup>\*</sup>Status definitions:

- Unidentified: Funding source has not yet been determined
- Identified: Funding source has been found, but not yet requested
- Applied: Grant or loan application has been submitted, or budget has been requested
- Awarded: Grant or loan has been offered but the contract has not yet been signed or budget has not yet been approved by Council
- Encumbered: Project contract has been signed and funds have been allocated to spend on the project

## Anoxic Mixing Blades and Pumps Replacement

WWM-2012-402

### **Executive Summary:**

Replacement of the Anoxic Mixing Blades and Pumps in Aeration Basin 6

## **Project Justification:**

The anoxic mixing blades keep suspended solids from settling in Aeration Basin 6 and the Anoxic mix pumps are a critical aeration basin process component. Replacement of worn blades and pumps is necessary to ensure proper operation of Aeration Basin 6.

### Location:

Other Location

Riverside Park Water Reclamation Facility

## **Project Status:**

Active

Project is under review.

### **External Factors:**

Council action is required to approve Enterprise Fund Rates in order to fully fund this project.

### Maintenance:

Maintenance of capital facilities, buildings and infrastructure has an impact on a Department's operating budget, and thus routine maintenance costs for new and ongoing projects are identified in the table below.

	2014	2015	2016	2017	2018	2019	Total
Expected Annual Maintenance	\$0	\$0	\$0	\$0	\$0	\$0	\$0

# Anoxic Mixing Blades and Pumps Replacement

WWM-2012-402

## Spending:

Project Phase	Spending To		Estimated Spending									
	Date	2014	2015	2016	2017	2018	2019	6-Year Total				
Purchases	\$0	\$0	\$0	\$100,000	\$0	\$100,000	\$0	\$200,000	\$200,000			
Total	\$0	\$0	\$0	\$100,000	\$0	\$100,000	\$0	\$200,000	\$200,000			

## Funding:

Funding Name	Source	Status*	Funding to Date			ŀ	Estimated Fundi	ng		
			Date	2014	2015	2016	2017	2018	2019	Total
Enterprise Fund Rates	Local	Identified	\$0	\$0	\$0	\$100,000	\$0	\$100,000	\$0	\$200,000
Total			\$0	\$0	\$0	\$100,000	\$0	\$100,000	\$0	\$200,000

<sup>\*</sup>Status definitions:

- Unidentified: Funding source has not yet been determined
- Identified: Funding source has been found, but not yet requested
- Applied: Grant or loan application has been submitted, or budget has been requested
- Awarded: Grant or loan has been offered but the contract has not yet been signed or budget has not yet been approved by Council
- Encumbered: Project contract has been signed and funds have been allocated to spend on the project

## **BioSolids Equipment Replacement**

WWM-2012-346

### **Executive Summary:**

Replacement of equipment necessary to transport and apply Biosolids generated at the Riverside Park Water Reclamation Facility. Equipment being replaced includes Biosolids Crew Truck, Biosolids Tractor, Biosolids Front End Loader, Biosolids Dump Truck and Pup, Biosolids Tractor, and Biosolids Dump

### **Project Justification:**

Biosolids generated at the Riverside Park Water Reclamation Facility are applied to private farmland in accordance to Federal and State regulations. Replacement of Biosolids hauling and application equipment is necessary to maintain the reliability necessary to meet Biosolids application regulations

### Location:

Other Location

Riverside Park Water Reclamation Facility

### **Project Status:**

Active

In process

### **External Factors:**

Council action is required to approve Enterprise Fund Rates in order to fully fund this project.

### Maintenance:

Maintenance of capital facilities, buildings and infrastructure has an impact on a Department's operating budget, and thus routine maintenance costs for new and ongoing projects are identified in the table below.

	2014	2015	2016	2017	2018	2019	Total
Expected Annual Maintenance	\$0	\$0	\$0	\$0	\$0	\$0	\$0

### **Maintenance Comments:**

Maintenance and equipment downtime will be lower with the purchase of new more reliable equipment.

# BioSolids Equipment Replacement

WWM-2012-346

## Spending:

Project Phase	Estimated Spending									
	Date	2014	2015	2016	2017	2018	2019	6-Year Total		
Purchases	\$0	\$150,000	\$150,000	\$255,000	\$150,000	\$450,000	\$0	\$1,155,000	\$1,155,000	
Total	\$0	\$150,000	\$150,000	\$255,000	\$150,000	\$450,000	\$0	\$1,155,000	\$1,155,000	

## Funding:

Funding Name   Source	Source	Status*	Funding to	Estimated Funding								
		Date -	2014	2015	2016	2017	2018	2019	Total			
Enterprise Fund Rates	Local	Identified	\$0	\$150,000	\$150,000	\$255,000	\$150,000	\$450,000	\$0	\$1,155,000		
Total			\$0	\$150,000	\$150,000	\$255,000	\$150,000	\$450,000	\$0	\$1,155,000		

<sup>\*</sup>Status definitions:

- Unidentified: Funding source has not yet been determined
- Identified: Funding source has been found, but not yet requested
- Applied: Grant or loan application has been submitted, or budget has been requested
- Awarded: Grant or loan has been offered but the contract has not yet been signed or budget has not yet been approved by Council
- Encumbered: Project contract has been signed and funds have been allocated to spend on the project

# **CSO Van Replacement**

WWM-2012-400

### **Executive Summary:**

Replacement of CSO flow monitoring and maintenance van

## **Project Justification:**

In order to comply with DPDES requirements and the Sierra Club settlement the City must monitor and regularly inspect CSO overflow regulators.

### Location:

Other Location

Riverside Park Water Reclamation Facility

### **Project Status:**

Active

Will move from concept to selection closer to purchase date.

### **External Factors:**

Council action is required to approve Enterprise Fund Rates in order to fully fund this project.

### Maintenance:

Maintenance of capital facilities, buildings and infrastructure has an impact on a Department's operating budget, and thus routine maintenance costs for new and ongoing projects are identified in the table below.

	2014	2015	2016	2017	2018	2019	Total
Expected Annual Maintenance	\$0	\$0	\$0	\$0	\$0	\$0	\$0

### **Maintenance Comments:**

Replacement of the existing monitoring van should result in lower maintenance cost and vehicle down time.

# **CSO Van Replacement**

WWM-2012-400

## Spending:

Project Phase Spending To		Estimated Spending								
	Date	2014	2015	2016	2017	2018	2019	6-Year Total		
Purchases	\$0	\$0	\$0	\$60,000	\$0	\$0	\$0	\$60,000	\$60,000	
Total	\$0	\$0	\$0	\$60,000	\$0	\$0	\$0	\$60,000	\$60,000	

## Funding:

Funding Name Source	Source	Status*	Funding to Date	Estimated Funding								
				2014	2015	2016	2017	2018	2019	Total		
Enterprise Fund Rates	Local	Identified	\$0	\$0	\$0	\$60,000	\$0	\$0	\$0	\$60,000		
Total			\$0	\$0	\$0	\$60,000	\$0	\$0	\$0	\$60,000		

<sup>\*</sup>Status definitions:

- Unidentified: Funding source has not yet been determined
- Identified: Funding source has been found, but not yet requested
- Applied: Grant or loan application has been submitted, or budget has been requested
- Awarded: Grant or loan has been offered but the contract has not yet been signed or budget has not yet been approved by Council
- Encumbered: Project contract has been signed and funds have been allocated to spend on the project

## Major Lab Equipment Replacement

WWM-2012-406

### **Executive Summary:**

Replacement of laboratory equipment at the Riverside Park Water Reclamation Facility. Equipment being replaced includes a metals and nutrient analyzers and a bench spectrometers.

## **Project Justification:**

Replacement of laboratory equipment is necessary to meet lab accreditation standards and to meet testing requirements of the NPDES permit.

### Location:

Other Location

Riverside Park Water Reclamation Facility

### **Project Status:**

Active

On-going.

### **External Factors:**

Council action is required to approve Enterprise Fund Rates in order to fully fund this project.

### Maintenance:

Maintenance of capital facilities, buildings and infrastructure has an impact on a Department's operating budget, and thus routine maintenance costs for new and ongoing projects are identified in the table below.

	2014	2015	2016	2017	2018	2019	Total
Expected Annual Maintenance	\$0	\$0	\$0	\$0	\$0	\$0	\$0

# Wastewater Management / RPWRF

# Major Lab Equipment Replacement

WWM-2012-406

# Spending:

Project Phase	Spending To		Estimated Spending							
	Date	2014	2015	2016	2017	2018	2019	6-Year Total		
Purchases	\$0	\$0	\$60,000	\$68,000	\$0	\$0	\$0	\$128,000	\$128,000	
Total	\$0	\$0	\$60,000	\$68,000	\$0	\$0	\$0	\$128,000	\$128,000	

# Funding:

Funding Name	Source	Status*	Funding to Date	Estimated Funding									
		Date		2014	2015	2016	2017	2018	2019	Total			
Enterprise Fund Rates	Local	Identified	\$0	\$0	\$60,000	\$68,000	\$0	\$0	\$0	\$128,000			
Total			\$0	\$0	\$60,000	\$68,000	\$0	\$0	\$0	\$128,000			

<sup>\*</sup>Status definitions:

- Unidentified: Funding source has not yet been determined
- Identified: Funding source has been found, but not yet requested
- Applied: Grant or loan application has been submitted, or budget has been requested
- Awarded: Grant or loan has been offered but the contract has not yet been signed or budget has not yet been approved by Council
- Encumbered: Project contract has been signed and funds have been allocated to spend on the project

# Wastewater Management / RPWRF

# Serpentex Biosolids Conveyor Rebuild

WWM-2012-354

#### **Executive Summary:**

Rebuild of the Serpentex Biosolids Conveyor Systems

# **Project Justification:**

The conveyor systems move solids from the Belt Filter Presses to the Biosolids Trucks for transport. The rebuild of the conveyors is necessary to ensure that Biosolids can be removed and transported from the RPWRF.

#### Location:

Other Location

Riverside Park Water Reclamation Facility Process Building

# **Project Status:**

Active

Scheduled for 2014.

#### **External Factors:**

Council action is required to approve Enterprise Fund Rates in order to fully fund this project.

#### Maintenance:

Maintenance of capital facilities, buildings and infrastructure has an impact on a Department's operating budget, and thus routine maintenance costs for new and ongoing projects are identified in the table below.

	2014	2015	2016	2017	2018	2019	Total
Expected Annual Maintenance	\$0	\$0	\$0	\$0	\$0	\$0	\$0

# Wastewater Management / RPWRF

# Serpentex Biosolids Conveyor Rebuild

WWM-2012-354

# Spending:

Project Phase	Spending To	Estimated Spending								
	Date	2014	2015	2016	2017	2018	2019	6-Year Total		
Purchases	\$0	\$60,000	\$0	\$60,000	\$0	\$0	\$0	\$120,000	\$120,000	
Total	\$0	\$60,000	\$0	\$60,000	\$0	\$0	\$0	\$120,000	\$120,000	

# **Funding:**

Funding Name	Source	e Status*	Funding to Date	Estimated Funding								
	Date	Date	2014	2015	2016	2017	2018	2019	Total			
Enterprise Fund Rates	Local	Identified	\$0	\$60,000	\$0	\$60,000	\$0	\$0	\$0	\$120,000		
Total			\$0	\$60,000	\$0	\$60,000	\$0	\$0	\$0	\$120,000		

<sup>\*</sup>Status definitions:

- Unidentified: Funding source has not yet been determined
- Identified: Funding source has been found, but not yet requested
- Applied: Grant or loan application has been submitted, or budget has been requested
- Awarded: Grant or loan has been offered but the contract has not yet been signed or budget has not yet been approved by Council
- Encumbered: Project contract has been signed and funds have been allocated to spend on the project

# City Wide On- Going Cure In Place Pipe (CIPP) Project

WWM-2012-4

#### **Executive Summary:**

Rehabilitation of damaged pipe using a polyester felt liner impregnated with a resin that hardens when heated.

# **Project Justification:**

CIPP is a method that rehabilitates damaged pipe using a polyester felt liner impregnated with a resin that hardens when heated. Essentially, CIPP constructs a new pipe within a damaged pipe without resorting to excavating. Many of the existing older sewers are made of vitrified clay that is susceptible to cracking and/or infiltration at the joints. Excavation to replace sewer pipes in congested streets is very expensive, so using CIPP is a cost-effective method to rehabilitate these types of pipes. The purpose of this project is to reduce operation and maintenance costs by replacing damaged and leaking pipes.

#### Location:

Other Location

This project will occur throughout the City.

#### **Project Status:**

Active

This is an ongoing maintenance project.

#### **External Factors:**

Council action is required to approve Enterprise Fund Rates in order to fully fund this project.

#### Maintenance:

Maintenance of capital facilities, buildings and infrastructure has an impact on a Department's operating budget, and thus routine maintenance costs for new and ongoing projects are identified in the table below.

	2014	2015	2016	2017	2018	2019	Total
Expected Annual Maintenance	\$0	\$0	\$0	\$0	\$0	\$0	\$0

# City Wide On- Going Cure In Place Pipe (CIPP) Project

WWM-2012-4

# Spending:

Project Phase	Spending To Date	Estimated Spending								
	Date	2014	2015	2016	2017	2018	2019	6-Year Total		
Construction	\$0	\$300,000	\$300,000	\$300,000	\$300,000	\$300,000	\$300,000	\$1,800,000	\$1,800,000	
Total	\$0	\$300,000	\$300,000	\$300,000	\$300,000	\$300,000	\$300,000	\$1,800,000	\$1,800,000	

#### **Funding:**

Funding Name	Source	Status*	Funding to Date	Estimated Funding								
	Date	Date	2014	2015	2016	2017	2018	2019	Total			
Enterprise Fund Rates	Local	Identified	\$0	\$300,000	\$300,000	\$300,000	\$300,000	\$300,000	\$300,000	\$1,800,000		
Total			\$0	\$300,000	\$300,000	\$300,000	\$300,000	\$300,000	\$300,000	\$1,800,000		

<sup>\*</sup>Status definitions:

- Unidentified: Funding source has not yet been determined
- Identified: Funding source has been found, but not yet requested
- Applied: Grant or loan application has been submitted, or budget has been requested
- Awarded: Grant or loan has been offered but the contract has not yet been signed or budget has not yet been approved by Council
- Encumbered: Project contract has been signed and funds have been allocated to spend on the project

# Collection System General Infrastructure Replacement

WWM-2012-447

#### **Executive Summary:**

This project provides funding to perform general infrastructure replacements that are not identified in the Six Year Sewer Construction Plan.

#### **Project Justification:**

The project is necessary to enable wastewater to react to minor infrastructure needs as they arise.

Location	٠.
Location	٠.

Other Location

City Wide

# **Project Status:**

Active

On-going

#### **External Factors:**

Council action is required to approve Enterprise Fund Rates in order to fully fund this project.

#### Maintenance:

Maintenance of capital facilities, buildings and infrastructure has an impact on a Department's operating budget, and thus routine maintenance costs for new and ongoing projects are identified in the table below.

	2014	2015	2016	2017	2018	2019	Total
Expected Annual Maintenance	\$0	\$0	\$0	\$0	\$0	\$0	\$0

# Collection System General Infrastructure Replacement

WWM-2012-447

# Spending:

Project Phase	Spending To		Estimated Spending							
	Date	2014	2015	2016	2017	2018	2019	6-Year Total		
Construction	\$0	\$200,000	\$200,000	\$200,000	\$200,000	\$200,000	\$200,000	\$1,200,000	\$1,200,000	
Total	\$0	\$200,000	\$200,000	\$200,000	\$200,000	\$200,000	\$200,000	\$1,200,000	\$1,200,000	

# **Funding:**

Funding Name	Source	Status*	Funding to Date	ng to Estimated Funding								
		Date	2014	2015	2016	2017	2018	2019	Total			
Enterprise Fund Rates	Local	Identified	\$0	\$200,000	\$200,000	\$200,000	\$200,000	\$200,000	\$200,000	\$1,200,000		
Total			\$0	\$200,000	\$200,000	\$200,000	\$200,000	\$200,000	\$200,000	\$1,200,000		

<sup>\*</sup>Status definitions:

- Unidentified: Funding source has not yet been determined
- Identified: Funding source has been found, but not yet requested
- Applied: Grant or loan application has been submitted, or budget has been requested
- Awarded: Grant or loan has been offered but the contract has not yet been signed or budget has not yet been approved by Council
- Encumbered: Project contract has been signed and funds have been allocated to spend on the project

# Force Main Replacement

WWM-2012-10

#### **Executive Summary:**

Replacement of existing plastic pipes with ductile iron.

# **Project Justification:**

Many of the lift station installed in the 1980s and 1990s used plastic (PVC) pipe for their force mains. Recurring line breaks on these plastic force main lines have required expensive emergency repairs. This project is an on-going replacement of these plastic pipes with ductile iron. Replacement is prioritized by the Sewer Maintenance Division based on the condition and location of the plastic force mains. Eventually, all plastic force mains will be replaced with ductile iron pipe. The purpose of this project is to reduce operation and maintenance costs by replacing plastic force mains.

#### Location:

Other Location

This project will occur throughout the City.

#### **Project Status:**

Active

This is an ongoing maintenance project.

#### **External Factors:**

Council action is required to approve Enterprise Fund Rates in order to fully fund this project.

#### Maintenance:

Maintenance of capital facilities, buildings and infrastructure has an impact on a Department's operating budget, and thus routine maintenance costs for new and ongoing projects are identified in the table below.

	2014	2015	2016	2017	2018	2019	Total
Expected Annual Maintenance	\$0	\$0	\$0	\$0	\$0	\$0	\$0

# Force Main Replacement

WWM-2012-10

# Spending:

Project Phase	Spending To		Estimated Spending										
	Date	2014	2015	2016	2017	2018	2019	6-Year Total					
Construction	\$0	\$150,000	\$0	\$0	\$0	\$0	\$0	\$150,000	\$150,000				
Total	\$0	\$150,000	\$0	\$0	\$0	\$0	\$0	\$150,000	\$150,000				

# **Funding:**

Funding Name	Source	Status*	Funding to Date				Estimated Fundi	ng		
			Date	2014	2015	2016	2017	2018	2019	Total
Enterprise Fund Rates	Local	Identified	\$0	\$150,000	\$0	\$0	\$0	\$0	\$0	\$150,000
Total			\$0	\$150,000	\$0	\$0	\$0	\$0	\$0	\$150,000

<sup>\*</sup>Status definitions:

- Unidentified: Funding source has not yet been determined
- Identified: Funding source has been found, but not yet requested
- Applied: Grant or loan application has been submitted, or budget has been requested
- Awarded: Grant or loan has been offered but the contract has not yet been signed or budget has not yet been approved by Council
- Encumbered: Project contract has been signed and funds have been allocated to spend on the project

# High Drive Sewer Pre-Design

WWM-2013-118

#### **Executive Summary:**

Determine the best way to eliminate the current maintenance issues concerning High Drive sewer lines.

# **Project Justification:**

The sewer maintenance division has responded to several line breaks and 'blow-outs' in the sewer lines along and west of High Drive. The pre-design will determine the best way to rehabilitate, replace or re-route the High Drive sewer lines to reduce and/or eliminate the current maintenance issues.

#### Location:

Other Location

High Drive in Southwest Spokane

#### **Project Status:**

Active

The pre-design study will occur in 2014.

#### **External Factors:**

Council action is required to approve Enterprise Fund Rates in order to fully fund this project.

#### Maintenance:

Maintenance of capital facilities, buildings and infrastructure has an impact on a Department's operating budget, and thus routine maintenance costs for new and ongoing projects are identified in the table below.

	2014	2015	2016	2017	2018	2019	Total
Expected Annual Maintenance	\$0	\$0	\$0	\$0	\$0	\$0	\$0

# High Drive Sewer Pre-Design

WWM-2013-118

# Spending:

Project Phase	Spending To		Total						
	Date	2014	2015	2016	2017	2018	2019	6-Year Total	
Design	\$0	\$100,000	\$0	\$0	\$0	\$0	\$0	\$100,000	\$100,000
Total	\$0	\$100,000	\$0	\$0	\$0	\$0	\$0	\$100,000	\$100,000

# Funding:

Funding Name	Source	Status*	Funding to Date		Estimated Funding								
			Date	2014	2015	2016	2017	2018	2019	Total			
Enterprise Fund Rates	Local	Identified	\$0	\$100,000	\$0	\$0	\$0	\$0	\$0	\$100,000			
Total			\$0	\$100,000	\$0	\$0	\$0	\$0	\$0	\$100,000			

<sup>\*</sup>Status definitions:

- Unidentified: Funding source has not yet been determined
- Identified: Funding source has been found, but not yet requested
- Applied: Grant or loan application has been submitted, or budget has been requested
- · Awarded: Grant or loan has been offered but the contract has not yet been signed or budget has not yet been approved by Council
- Encumbered: Project contract has been signed and funds have been allocated to spend on the project

# Infrastructure Upgrade - Public

WWM-2012-7

#### **Executive Summary:**

Replacement and/or upgrade of sewer facilities by coordinating with other City infrastructure work.

# **Project Justification:**

The Wastewater Management Department coordinates with other City infrastructure work on an ongoing basis. When sewer or stormwater facilities are within other City projects, the Department evaluates these facilities for upgrade or replacement. For example: in conjunction with a road project, the Department funds the replacement of shallow vitrified clay pipe, broken or cracked pipes, and deteriorated manholes including replacement of worn surface cast iron rings and covers. These facility replacements and upgrades are funded through this project and paid for through separate schedules as part of the larger City improvement. The purpose of this project is to reduce overall project costs by combining sewer upgrades with other City projects.

#### Location:

Other Location

These projects will occur at various locations throughout the City.

#### **Project Status:**

Active

This is an ongoing maintenance project.

#### **External Factors:**

These projects are associate with other City project. Funds will be expended in relation with other project. Council action is required to approve Enterprise Fund Rates in order to fully fund this project.

#### Maintenance:

Maintenance of capital facilities, buildings and infrastructure has an impact on a Department's operating budget, and thus routine maintenance costs for new and ongoing projects are identified in the table below.

	2014	2015	2016	2017	2018	2019	Total
Expected Annual Maintenance	\$0	\$0	\$0	\$0	\$0	\$0	\$0

# Infrastructure Upgrade - Public

WWM-2012-7

# Spending:

Project Phase Spending To Estimated Spending Date									Total
	Date	2014	2015	2016	2017	2018	2019	6-Year Total	
Construction	\$0	\$50,000	\$50,000	\$50,000	\$50,000	\$50,000	\$50,000	\$300,000	\$300,000
Total	\$0	\$50,000	\$50,000	\$50,000	\$50,000	\$50,000	\$50,000	\$300,000	\$300,000

# **Funding:**

Funding Name	Source	Status*	Funding to Date				Estimated Fundi	ng		
				2014	2015	2016	2017	2018	2019	Total
Enterprise Fund Rates	Local	Identified	\$0	\$50,000	\$50,000	\$50,000	\$50,000	\$50,000	\$50,000	\$300,000
Total			\$0	\$50,000	\$50,000	\$50,000	\$50,000	\$50,000	\$50,000	\$300,000

<sup>\*</sup>Status definitions:

- Unidentified: Funding source has not yet been determined
- Identified: Funding source has been found, but not yet requested
- Applied: Grant or loan application has been submitted, or budget has been requested
- Awarded: Grant or loan has been offered but the contract has not yet been signed or budget has not yet been approved by Council
- Encumbered: Project contract has been signed and funds have been allocated to spend on the project

# Joint City-County Marion Haye Intertie

WWM-2012-277

#### **Executive Summary:**

This project will construct a gravity sewer pipe from North Pointe lift station to Spokane County's Marion Haye Lift Station.

# **Project Justification:**

This project will reduce operation and maintenance costs by eliminating a lift station.

#### Location:

Other Location

North Spokane

#### **Project Status:**

Active

This project is pending construction of two other projects. Construction on this project is expected to start in 2014 with design in 2013.

#### **External Factors:**

Completion of the Lower Hollywood Trunk Replacement and Litchfield Sewer Replacements are necessary for construction of this project. Council action is required to approve Enterprise Fund Rates in order to fully fund this project.

#### **Maintenance:**

Maintenance of capital facilities, buildings and infrastructure has an impact on a Department's operating budget, and thus routine maintenance costs for new and ongoing projects are identified in the table below.

	2014	2015	2016	2017	2018	2019	Total
Expected Annual Maintenance	\$0	\$0	\$0	\$0	\$0	\$0	\$0

# Joint City-County Marion Haye Intertie

WWM-2012-277

# Spending:

Project Phase	Spending To		Estimated Spending										
	Date	2014	2015	2016	2017	2018	2019	6-Year Total					
Construction	\$0	\$0	\$1,079,000	\$0	\$0	\$0	\$0	\$1,079,000	\$1,079,000				
Total	\$0	\$0	\$1,079,000	\$0	\$0	\$0	\$0	\$1,079,000	\$1,079,000				

# **Funding:**

Funding Name	Source	Status*	Funding to Estimated Funding Date							
			Date	2014	2015	2016	2017	2018	2019	Total
Enterprise Fund Rates	Local	Identified	\$0	\$0	\$1,079,000	\$0	\$0	\$0	\$0	\$1,079,000
Total			\$0	\$0	\$1,079,000	\$0	\$0	\$0	\$0	\$1,079,000

<sup>\*</sup>Status definitions:

- Unidentified: Funding source has not yet been determined
- Identified: Funding source has been found, but not yet requested
- Applied: Grant or loan application has been submitted, or budget has been requested
- Awarded: Grant or loan has been offered but the contract has not yet been signed or budget has not yet been approved by Council
- Encumbered: Project contract has been signed and funds have been allocated to spend on the project

# Large Line H2S Rehabilitation

WWM-2012-276

#### **Executive Summary:**

Line large sewer pipes that have been damaged by hydrogen sulfide.

# **Project Justification:**

Hydrogen sulfide is eroding many of the concrete sewer pipes within the City. This erosion is occurring to the extent that pipes are collapsing because of it. These pipes which are eroded will be lined with an inert material.

#### Location:

Other Location

These projects occur throughout the City.

#### **Project Status:**

Active

The project will begin in 2013. WWM is currently researching best practices for solving the Hydrogen Sulfide problem.

#### **External Factors:**

Council action is required to approve Enterprise Fund Rates in order to fully fund this project.

#### Maintenance:

Maintenance of capital facilities, buildings and infrastructure has an impact on a Department's operating budget, and thus routine maintenance costs for new and ongoing projects are identified in the table below.

	2014	2015	2016	2017	2018	2019	Total
Expected Annual Maintenance	\$0	\$0	\$0	\$0	\$0	\$0	\$0

# Large Line H2S Rehabilitation

WWM-2012-276

# Spending:

Project Phase	Spending To			ding		Total			
	Date	2014	2015	2016	2017	2018	2019	6-Year Total	
Construction	\$0	\$500,000	\$500,000	\$500,000	\$300,000	\$200,000	\$200,000	\$2,200,000	\$2,200,000
Total	\$0	\$500,000	\$500,000	\$500,000	\$300,000	\$200,000	\$200,000	\$2,200,000	\$2,200,000

# **Funding:**

Funding Name	Source	Status*	Funding to Date				Estimated Fundi	ng		
			Date	2014	2015	2016	2017	2018	2019	Total
Enterprise Fund Rates	Local	Identified	\$0	\$500,000	\$500,000	\$500,000	\$300,000	\$200,000	\$200,000	\$2,200,000
Total			\$0	\$500,000	\$500,000	\$500,000	\$300,000	\$200,000	\$200,000	\$2,200,000

<sup>\*</sup>Status definitions:

- Unidentified: Funding source has not yet been determined
- Identified: Funding source has been found, but not yet requested
- Applied: Grant or loan application has been submitted, or budget has been requested
- Awarded: Grant or loan has been offered but the contract has not yet been signed or budget has not yet been approved by Council
- Encumbered: Project contract has been signed and funds have been allocated to spend on the project

# Lift Station Repair and Upgrade

WWM-2012-12

#### **Executive Summary:**

Repairs and/or upgrades existing lift stations.

# **Project Justification:**

This project repairs and/or upgrades existing lift stations because either the pumps and/or control equipment require excessive maintenance. Upgrades may also include above-ground facilities to address the new confined-space safety issues of lift stations in underground vaults. Clarke Street and Wind River Lift Stations have been identified for upgrade in 2013 and 2014. The purpose of this project is to reduce operation and maintenance costs by rehabilitating lift stations.

#### Location:

Other Location

This project will occur throughout the City.

#### **Project Status:**

Active

This is an ongoing maintenance project.

#### **External Factors:**

Council action is required to approve Enterprise Fund Rates in order to fully fund this project.

#### Maintenance:

Maintenance of capital facilities, buildings and infrastructure has an impact on a Department's operating budget, and thus routine maintenance costs for new and ongoing projects are identified in the table below.

	2014	2015	2016	2017	2018	2019	Total
Expected Annual Maintenance	\$0	\$0	\$0	\$0	\$0	\$0	\$0

# Lift Station Repair and Upgrade

WWM-2012-12

# Spending:

Project Phase	ct Phase Spending To Estimated Spending Date								
	Date	2014 2015 2016 2017 2018 2019 6-Year Total							
Construction	\$0	\$312,000	\$0	\$0	\$0	\$0	\$0	\$312,000	\$312,000
Total	\$0	\$312,000	\$0	\$0	\$0	\$0	\$0	\$312,000	\$312,000

# **Funding:**

Funding Name	Source	Status*	Funding to Date				Estimated Fundi	ng		
			Date	2014	2015	2016	2017	2018	2019	Total
Enterprise Fund Rates	Local	Identified	\$0	\$312,000	\$0	\$0	\$0	\$0	\$0	\$312,000
Total			\$0	\$312,000	\$0	\$0	\$0	\$0	\$0	\$312,000

<sup>\*</sup>Status definitions:

- Unidentified: Funding source has not yet been determined
- Identified: Funding source has been found, but not yet requested
- Applied: Grant or loan application has been submitted, or budget has been requested
- Awarded: Grant or loan has been offered but the contract has not yet been signed or budget has not yet been approved by Council
- Encumbered: Project contract has been signed and funds have been allocated to spend on the project

# Post Street Bridge Rehabilitation

WWM-2013-138

### **Executive Summary:**

Replacement of the old 54-inch steel pipe with 450 feet of 60-inch ductile iron pipe within the Post Street Bridge.

# **Project Justification:**

The Post Street Bridge, located immediately north of City Hall, carries a 54-inch sewer interceptor that transports sewage from the south side of the river to the north side. The City Public Works Department plans a significant rehabilitation of the Post Street Bridge. Included with the Post Street Bridge rehabilitation is replacement of the old 54-inch steel pipe with 450 feet of 60-inch ductile iron pipe, as well as manhole replacement on both river banks. This project will be constructed in coordination with the bridge rehabilitation project. The existing pipe has the potential to leak raw sewage into the Spokane River.

#### Location:

Other Location

Post Street Bridge

#### **Project Status:**

Active

Design on the project is planned to start in 2015.

#### **External Factors:**

This project is dependant on the reconstruction of the Post Street Bridge. If the bridge project is delayed or accelerated this project would have to follow suit. Council action is required to approve Enterprise Fund Rates in order to fully fund this project.

#### Maintenance:

Maintenance of capital facilities, buildings and infrastructure has an impact on a Department's operating budget, and thus routine maintenance costs for new and ongoing projects are identified in the table below.

	2014	2015	2016	2017	2018	2019	Total
Expected Annual Maintenance	\$0	\$0	\$0	\$0	\$0	\$0	\$0

# Post Street Bridge Rehabilitation

WWM-2013-138

# Spending:

Project Phase	Spending To				Estimated Spen	ding			Total
Date		2014	2015	2016	2017	2018	2019	6-Year Total	
Construction	\$0	\$0	\$0	\$110,000	\$0	\$0	\$0	\$110,000	\$110,000
Design	\$0	\$0	\$10,000	\$0	\$0	\$0	\$0	\$10,000	\$10,000
Total	\$0	\$0	\$10,000	\$110,000	\$0	\$0	\$0	\$120,000	\$120,000

# **Funding:**

Funding Name	Source	Status*	Funding to Date				Estimated Fundi	ng		
		Date	2014	2015	2016	2017	2018	2019	Total	
Enterprise Fund Rates	Local	Identified	\$0	\$0	\$200,000	\$1,800,000	\$0	\$0	\$0	\$2,000,000
Total			\$0	\$0	\$200,000	\$1,800,000	\$0	\$0	\$0	\$2,000,000

<sup>\*</sup>Status definitions:

- Unidentified: Funding source has not yet been determined
- Identified: Funding source has been found, but not yet requested
- Applied: Grant or loan application has been submitted, or budget has been requested
- Awarded: Grant or loan has been offered but the contract has not yet been signed or budget has not yet been approved by Council
- Encumbered: Project contract has been signed and funds have been allocated to spend on the project

# Rehabilitation Projects

WWM-2012-13

#### **Executive Summary:**

Construction for unscheduled repairs.

# **Project Justification:**

This project makes funds available for emergency repairs from external or internal damaged pipe.

#### Location:

Other Location

This project will occur throughout the City.

# **Project Status:**

Active

This is an ongoing maintenance project.

#### **External Factors:**

Council action is required to approve Enterprise Fund Rates in order to fully fund this project.

#### Maintenance:

Maintenance of capital facilities, buildings and infrastructure has an impact on a Department's operating budget, and thus routine maintenance costs for new and ongoing projects are identified in the table below.

	2014	2015	2016	2017	2018	2019	Total
Expected Annual Maintenance	\$0	\$0	\$0	\$0	\$0	\$0	\$0

# Rehabilitation Projects

WWM-2012-13

# Spending:

Project Phase	Spending To		Estimated Spending									
	Date	2014	2015	2016	2017	2018	2019	6-Year Total				
Construction	\$0	\$250,000	\$250,000	\$250,000	\$250,000	\$250,000	\$0	\$1,250,000	\$1,250,000			
Total	\$0	\$250,000	\$250,000	\$250,000	\$250,000	\$250,000	\$0	\$1,250,000	\$1,250,000			

# **Funding:**

Funding Name	Source	Status*	Funding to Date				Estimated Fundi	ng		
			Date	2014	2015	2016	2017	2018	2019	Total
Enterprise Fund Rates	Local	Identified	\$0	\$250,000	\$250,000	\$250,000	\$250,000	\$250,000	\$0	\$1,250,000
Total			\$0	\$250,000	\$250,000	\$250,000	\$250,000	\$250,000	\$0	\$1,250,000

<sup>\*</sup>Status definitions:

- Unidentified: Funding source has not yet been determined
- Identified: Funding source has been found, but not yet requested
- Applied: Grant or loan application has been submitted, or budget has been requested
- Awarded: Grant or loan has been offered but the contract has not yet been signed or budget has not yet been approved by Council
- Encumbered: Project contract has been signed and funds have been allocated to spend on the project

# **STEP Projects**

WWM-2012-11

#### **Executive Summary:**

Eliminate septic tanks by connecting homes and businesses to the existing sewer.

# **Project Justification:**

The term 'STEP' is an acronym for 'Septic Tank Elimination Program.' The City has numerous isolated pockets of properties using septic tanks. This project will construct small lateral extensions to connect to the sewer. Construction will be scheduled when project are identified. Potentially more septic tanks will qualify for elimination with the additional of the West Plains to the City. The purpose of this project is to protect Aquifer water quality by eliminating septic tanks.

#### Location:

Other Location

This project will occur throughout the City.

#### **Project Status:**

Active

This is an ongoing maintenance project.

#### **External Factors:**

Council action is required to approve Enterprise Fund Rates in order to fully fund this project.

#### Maintenance:

Maintenance of capital facilities, buildings and infrastructure has an impact on a Department's operating budget, and thus routine maintenance costs for new and ongoing projects are identified in the table below.

	2014	2015	2016	2017	2018	2019	Total
Expected Annual Maintenance	\$0	\$0	\$0	\$0	\$0	\$0	\$0

# **STEP Projects**

WWM-2012-11

# Spending:

Project Phase	Spending To Date	Estimated Spending								
	Date	2014 2015 2016 2017 2018 2019 6-Year Total								
Construction	\$0	\$50,000	\$50,000	\$50,000	\$50,000	\$50,000	\$0	\$250,000	\$250,000	
Total	\$0	\$50,000	\$50,000	\$50,000	\$50,000	\$50,000	\$0	\$250,000	\$250,000	

# **Funding:**

Funding Name	Source	Status*	Funding to Date				Estimated Fundi	ng		
			Date	2014	2015	2016	2017	2018	2019	Total
Enterprise Fund Rates	Local	Identified	\$0	\$50,000	\$50,000	\$50,000	\$50,000	\$50,000	\$0	\$250,000
Total			\$0	\$50,000	\$50,000	\$50,000	\$50,000	\$50,000	\$0	\$250,000

<sup>\*</sup>Status definitions:

- Unidentified: Funding source has not yet been determined
- Identified: Funding source has been found, but not yet requested
- Applied: Grant or loan application has been submitted, or budget has been requested
- Awarded: Grant or loan has been offered but the contract has not yet been signed or budget has not yet been approved by Council
- Encumbered: Project contract has been signed and funds have been allocated to spend on the project

# **Short Line Service Truck 2017**

WWM-2012-430

#### **Executive Summary:**

This truck is used to maintain the existing collection sytems and is responsible for citizen calls and emergency response call during the day.

#### **Project Justification:**

To Maintain the capacity of the existing infrastructure.

#### Location:

Other Location

909 E. Sprague

# **Project Status:**

Active

Replacement Vehicle

#### **External Factors:**

Council action is required to approve Enterprise Fund Rates in order to fully fund this project.

#### Maintenance:

Maintenance of capital facilities, buildings and infrastructure has an impact on a Department's operating budget, and thus routine maintenance costs for new and ongoing projects are identified in the table below.

	2014	2015	2016	2017	2018	2019	Total
Expected Annual Maintenance	\$0	\$0	\$0	\$0	\$0	\$0	\$0

# **Short Line Service Truck 2017**

WWM-2012-430

# Spending:

Project Phase	Spending To		Estimated Spending									
	Date	2014	2015	2016	2017	2018	2019	6-Year Total				
Purchases	\$0	\$0	\$0	\$0	\$150,000	\$0	\$0	\$150,000	\$150,000			
Total	\$0	\$0	\$0	\$0	\$150,000	\$0	\$0	\$150,000	\$150,000			

# Funding:

Funding Name	Source	Status*	Funding to Date				Estimated Fundi	ng		
			Date	2014	2015	2016	2017	2018	2019	Total
Enterprise Fund Rates	Local	Identified	\$0	\$0	\$0	\$0	\$150,000	\$0	\$0	\$150,000
Total			\$0	\$0	\$0	\$0	\$150,000	\$0	\$0	\$150,000

<sup>\*</sup>Status definitions:

- Unidentified: Funding source has not yet been determined
- Identified: Funding source has been found, but not yet requested
- Applied: Grant or loan application has been submitted, or budget has been requested
- Awarded: Grant or loan has been offered but the contract has not yet been signed or budget has not yet been approved by Council
- Encumbered: Project contract has been signed and funds have been allocated to spend on the project

# 10 Yard Dump Truck 2014

WWM-2012-417

#### **Executive Summary:**

This truck is used primarily by our construction crew for infrastructure rehabilitation and upgrade. Also used for winter snow removal.

#### **Project Justification:**

To maintain the capacity of the waste water collection system.

#### Location:

Other Location

909 E. Sprague

# **Project Status:**

Active

Replacement Purchase

#### **External Factors:**

Council action is required to approve Enterprise Fund Rates in order to fully fund this project.

#### Maintenance:

Maintenance of capital facilities, buildings and infrastructure has an impact on a Department's operating budget, and thus routine maintenance costs for new and ongoing projects are identified in the table below.

	2014	2015	2016	2017	2018	2019	Total
Expected Annual Maintenance	\$0	\$0	\$0	\$0	\$0	\$0	\$0

# 10 Yard Dump Truck 2014

WWM-2012-417

# Spending:

Project Phase	Spending To Date									
	Date	2014	2015	2016	2017	2018	2019	6-Year Total		
Purchases	\$0	\$225,000	\$0	\$0	\$0	\$0	\$0	\$225,000	\$225,000	
Total	\$0	\$225,000	\$0	\$0	\$0	\$0	\$0	\$225,000	\$225,000	

# **Funding:**

Funding Name	Source	Status*	Funding to Date				Estimated Fundi	ng		
			Date	2014	2015	2016	2017	2018	2019	Total
Enterprise Fund Rates	Local	Identified	\$0	\$225,000	\$0	\$0	\$0	\$0	\$0	\$225,000
Total			\$0	\$225,000	\$0	\$0	\$0	\$0	\$0	\$225,000

<sup>\*</sup>Status definitions:

- Unidentified: Funding source has not yet been determined
- Identified: Funding source has been found, but not yet requested
- Applied: Grant or loan application has been submitted, or budget has been requested
- Awarded: Grant or loan has been offered but the contract has not yet been signed or budget has not yet been approved by Council
- Encumbered: Project contract has been signed and funds have been allocated to spend on the project

# Catch Basin Truck 2014

WWM-2012-415

#### **Executive Summary:**

This truck is used to pump catch basins and maintain storm infrastructure though out the City.

# **Project Justification:**

To maintain the capacity of the stormwater collection system.

#### Location:

Other Location

909 E. Sprague

# **Project Status:**

Active

Replacement Purchase

#### **External Factors:**

Council action is required to approve Enterprise Fund Rates in order to fully fund this project.

#### Maintenance:

Maintenance of capital facilities, buildings and infrastructure has an impact on a Department's operating budget, and thus routine maintenance costs for new and ongoing projects are identified in the table below.

	2014	2015	2016	2017	2018	2019	Total
Expected Annual Maintenance	\$0	\$0	\$0	\$0	\$0	\$0	\$0

# Catch Basin Truck 2014

WWM-2012-415

# Spending:

Project Phase	Spending To		Total						
	Date	2014	2015	2016	2017	2018	2019	6-Year Total	
Purchases	\$0	\$200,000	\$0	\$0	\$0	\$0	\$0	\$200,000	\$200,000
Total	\$0	\$200,000	\$0	\$0	\$0	\$0	\$0	\$200,000	\$200,000

# **Funding:**

Funding Name	Source	Status*	Funding to Date				Estimated Fundi	ng		
	Date	Date	2014	2015	2016	2017	2018	2019	Total	
Enterprise Fund Rates	Local	Identified	\$0	\$200,000	\$0	\$0	\$0	\$0	\$0	\$200,000
Total			\$0	\$200,000	\$0	\$0	\$0	\$0	\$0	\$200,000

<sup>\*</sup>Status definitions:

- Unidentified: Funding source has not yet been determined
- Identified: Funding source has been found, but not yet requested
- Applied: Grant or loan application has been submitted, or budget has been requested
- Awarded: Grant or loan has been offered but the contract has not yet been signed or budget has not yet been approved by Council
- Encumbered: Project contract has been signed and funds have been allocated to spend on the project

# Catch Basin Truck 2014

WWM-2012-415

#### **Executive Summary:**

This truck is used to pump catch basins and maintain storm infrastructure throughout the City.

# **Project Justification:**

To maintain the capacity of the stormwater collection system.

#### Location:

Other Location

909 E. Sprague

# **Project Status:**

Active

Replacement Purchase

#### **External Factors:**

Council action is required to approve Enterprise Fund Rates in order to fully fund this project.

#### Maintenance:

Maintenance of capital facilities, buildings and infrastructure has an impact on a Department's operating budget, and thus routine maintenance costs for new and ongoing projects are identified in the table below.

	2014	2015	2016	2017	2018	2019	Total
Expected Annual Maintenance	\$0	\$0	\$0	\$0	\$0	\$0	\$0

# Catch Basin Truck 2014

WWM-2012-415

# Spending:

Project Phase Spending To		Estimated Spending									
	Date	2014	2015	2016	2017	2018	2019	6-Year Total			
Purchases	\$0	\$200,000	\$0	\$0	\$0	\$0	\$0	\$200,000	\$200,000		
Total	\$0	\$200,000	\$0	\$0	\$0	\$0	\$0	\$200,000	\$200,000		

# **Funding:**

Funding Name Sou	Source	Status*	Funding to Date	Estimated Funding								
				2014	2015	2016	2017	2018	2019	Total		
Enterprise Fund Rates	Local	Identified	\$0	\$200,000	\$0	\$0	\$0	\$0	\$0	\$200,000		
Total			\$0	\$200,000	\$0	\$0	\$0	\$0	\$0	\$200,000		

<sup>\*</sup>Status definitions:

- Unidentified: Funding source has not yet been determined
- Identified: Funding source has been found, but not yet requested
- Applied: Grant or loan application has been submitted, or budget has been requested
- Awarded: Grant or loan has been offered but the contract has not yet been signed or budget has not yet been approved by Council
- Encumbered: Project contract has been signed and funds have been allocated to spend on the project

# Catch Basin Truck 2015

WWM-2012-419

#### **Executive Summary:**

This truck is used to pump catch basins and maintain storm infrastructure throughout the City.

# **Project Justification:**

To maintain the capacity of the stormwater collection system.

#### Location:

Other Location

909 E. Sprague

# **Project Status:**

Active

Replacement Purchase

#### **External Factors:**

Council action is required to approve Enterprise Fund Rates in order to fully fund this project.

#### Maintenance:

Maintenance of capital facilities, buildings and infrastructure has an impact on a Department's operating budget, and thus routine maintenance costs for new and ongoing projects are identified in the table below.

	2014	2015	2016	2017	2018	2019	Total
Expected Annual Maintenance	\$0	\$0	\$0	\$0	\$0	\$0	\$0

# Catch Basin Truck 2015

WWM-2012-419

# Spending:

Project Phase Spending To		Estimated Spending									
	Date	2014	2015	2016	2017	2018	2019	6-Year Total			
Purchases	\$0	\$0	\$200,000	\$0	\$0	\$0	\$0	\$200,000	\$200,000		
Total	\$0	\$0	\$200,000	\$0	\$0	\$0	\$0	\$200,000	\$200,000		

# Funding:

Funding Name	Source	Status*	Funding to Date	Estimated Funding								
				2014	2015	2016	2017	2018	2019	Total		
Enterprise Fund Rates	Local	Identified	\$0	\$0	\$200,000	\$0	\$0	\$0	\$0	\$200,000		
Total			\$0	\$0	\$200,000	\$0	\$0	\$0	\$0	\$200,000		

<sup>\*</sup>Status definitions:

- Unidentified: Funding source has not yet been determined
- Identified: Funding source has been found, but not yet requested
- Applied: Grant or loan application has been submitted, or budget has been requested
- Awarded: Grant or loan has been offered but the contract has not yet been signed or budget has not yet been approved by Council
- Encumbered: Project contract has been signed and funds have been allocated to spend on the project

# **Closed Circuit Television Inspection 2017**

WWM-2012-428

### **Executive Summary:**

This truck is used to inspect all new construction and routinely inspects existing infrastructure for blockages and structural integrity.

#### **Project Justification:**

To maintain Capacity in the Waste water and Stormwater Collection Systems.

#### Location:

Other Location

909 E. Sprague

# **Project Status:**

Active

Replacement Vehicle

#### **External Factors:**

Council action is required to approve Enterprise Fund Rates in order to fully fund this project.

#### Maintenance:

Maintenance of capital facilities, buildings and infrastructure has an impact on a Department's operating budget, and thus routine maintenance costs for new and ongoing projects are identified in the table below.

	2014	2015	2016	2017	2018	2019	Total
Expected Annual Maintenance	\$0	\$0	\$0	\$0	\$0	\$0	\$0

# Closed Circuit Television Inspection 2017

WWM-2012-428

#### Spending:

Project Phase	ct Phase Spending To Estimated Spending Date								
Date		2014	2015	2016	2017	2018	2019	6-Year Total	
Purchases	\$0	\$0	\$0	\$0	\$200,000	\$0	\$0	\$200,000	\$200,000
Total	\$0	\$0	\$0	\$0	\$200,000	\$0	\$0	\$200,000	\$200,000

## **Funding:**

Funding Name	Source	Status*	Funding to Date	Estimated Funding							
		Date	2014	2015	2016	2017	2018	2019	Total		
Enterprise Fund Rates	Local	Identified	\$0	\$0	\$0	\$0	\$200,000	\$0	\$0	\$200,000	
Total			\$0	\$0	\$0	\$0	\$200,000	\$0	\$0	\$200,000	

<sup>\*</sup>Status definitions:

- Unidentified: Funding source has not yet been determined
- Identified: Funding source has been found, but not yet requested
- Applied: Grant or loan application has been submitted, or budget has been requested
- Awarded: Grant or loan has been offered but the contract has not yet been signed or budget has not yet been approved by Council
- Encumbered: Project contract has been signed and funds have been allocated to spend on the project

## Closed Circuit Television Inspection Truck 2016

WWM-2012-424

#### **Executive Summary:**

This truck is used to inspect new infrastructure and routinely check existing infrastructure for blockages and structural condition.

#### **Project Justification:**

To maintain the capacity of the wastewater collection system.

#### Location:

Other Location

909 E. Sprague

### **Project Status:**

Active

Replacement Vehicle

#### **External Factors:**

Council action is required to approve Enterprise Fund Rates in order to fully fund this project.

#### Maintenance:

Maintenance of capital facilities, buildings and infrastructure has an impact on a Department's operating budget, and thus routine maintenance costs for new and ongoing projects are identified in the table below.

	2014	2015	2016	2017	2018	2019	Total
Expected Annual Maintenance	\$0	\$0	\$0	\$0	\$0	\$0	\$0

# Closed Circuit Television Inspection Truck 2016

WWM-2012-424

#### Spending:

Project Phase	Spending To Date	Estimated Spending								
	Date	2014	2015	2016	2017	2018	2019	6-Year Total		
Purchases	\$0	\$0	\$0	\$200,000	\$0	\$0	\$0	\$200,000	\$200,000	
Total	\$0	\$0	\$0	\$200,000	\$0	\$0	\$0	\$200,000	\$200,000	

#### **Funding:**

Funding Name	Source	Status*	Funding to				Estimated Fund	ng		
			Date	2014	2015	2016	2017	2018	2019	Total
Enterprise Fund Rates	Local	Identified	\$0	\$0	\$0	\$200,000	\$0	\$0	\$0	\$200,000
Total			\$0	\$0	\$0	\$200,000	\$0	\$0	\$0	\$200,000

<sup>\*</sup>Status definitions:

- Unidentified: Funding source has not yet been determined
- Identified: Funding source has been found, but not yet requested
- Applied: Grant or loan application has been submitted, or budget has been requested
- Awarded: Grant or loan has been offered but the contract has not yet been signed or budget has not yet been approved by Council
- Encumbered: Project contract has been signed and funds have been allocated to spend on the project

## Closed Circuit Television Inspection Truck 2018

WWM-2012-432

#### **Executive Summary:**

This truck is used to inspect all new Storm and Sanitary sewer pipes as well as routine inspection of existing infrastructure for blockages and structural condition.

## **Project Justification:**

To maintain the capacity of the collection systems.

#### Location:

Other Location

909 E. Sprague

### **Project Status:**

Active

Replacement vehicle

#### **External Factors:**

Council action is required to approve Enterprise Fund Rates in order to fully fund this project.

#### Maintenance:

Maintenance of capital facilities, buildings and infrastructure has an impact on a Department's operating budget, and thus routine maintenance costs for new and ongoing projects are identified in the table below.

	2014	2015	2016	2017	2018	2019	Total
Expected Annual Maintenance	\$0	\$0	\$0	\$0	\$0	\$0	\$0

# Closed Circuit Television Inspection Truck 2018

WWM-2012-432

#### Spending:

Project Phase	roject Phase   Spending To   Estimated Spending   Date								Total
	Date	2014	2015	2016	2017	2018	2019	6-Year Total	
Purchases	\$0	\$0	\$0	\$0	\$0	\$200,000	\$0	\$200,000	\$200,000
Total	\$0	\$0	\$0	\$0	\$0	\$200,000	\$0	\$200,000	\$200,000

## **Funding:**

Funding Name	Source	Status*	Funding to Date	Estimated Funding							
		Date	2014	2015	2016	2017	2018	2019	Total		
Enterprise Fund Rates	Local	Identified	\$0	\$0	\$0	\$0	\$0	\$200,000	\$0	\$200,000	
Total			\$0	\$0	\$0	\$0	\$0	\$200,000	\$0	\$200,000	

<sup>\*</sup>Status definitions:

- Unidentified: Funding source has not yet been determined
- Identified: Funding source has been found, but not yet requested
- Applied: Grant or loan application has been submitted, or budget has been requested
- Awarded: Grant or loan has been offered but the contract has not yet been signed or budget has not yet been approved by Council
- Encumbered: Project contract has been signed and funds have been allocated to spend on the project

## Closed Circut Television Inspection Truck 2015

WWM-2012-421

#### **Executive Summary:**

This truck is used to inspect new sewers for quality and workmanship. We also routinely inspect existing storm and sanitary sewers for blockages and condition of pipe.

#### **Project Justification:**

To maintain the capacity of the wastewater collection system.

#### Location:

Other Location

909 E. Sprague

### **Project Status:**

Active

Replacement Vehicle

#### **External Factors:**

Council action is required to approve Enterprise Fund Rates in order to fully fund this project.

#### Maintenance:

Maintenance of capital facilities, buildings and infrastructure has an impact on a Department's operating budget, and thus routine maintenance costs for new and ongoing projects are identified in the table below.

	2014	2015	2016	2017	2018	2019	Total
Expected Annual Maintenance	\$0	\$0	\$0	\$0	\$0	\$0	\$0

# Closed Circut Television Inspection Truck 2015

WWM-2012-421

#### Spending:

Project Phase	Spending To Date	Estimated Spending								
	Date	2014	2015	2016	2017	2018	2019	6-Year Total		
Purchases	\$0	\$0	\$200,000	\$0	\$0	\$0	\$0	\$200,000	\$200,000	
Total	\$0	\$0	\$200,000	\$0	\$0	\$0	\$0	\$200,000	\$200,000	

#### **Funding:**

Funding Name	Source	Status*	Funding to Date				Estimated Fundi	ng		
	Date	2014	2015	2016	2017	2018	2019	Total		
Enterprise Fund Rates	Local	Identified	\$0	\$0	\$200,000	\$0	\$0	\$0	\$0	\$200,000
Total			\$0	\$0	\$200,000	\$0	\$0	\$0	\$0	\$200,000

<sup>\*</sup>Status definitions:

- Unidentified: Funding source has not yet been determined
- Identified: Funding source has been found, but not yet requested
- Applied: Grant or loan application has been submitted, or budget has been requested
- Awarded: Grant or loan has been offered but the contract has not yet been signed or budget has not yet been approved by Council
- Encumbered: Project contract has been signed and funds have been allocated to spend on the project

## **Combination Sewer Cleaners**

WWM-2013-126

#### **Executive Summary:**

These trucks are used to clean large line and interceptor lines in the sanitary sewer system as well as being used to provide assistance for construction projects being performed by multiple departments throughout the City.

#### **Project Justification:**

To maintain the capacity and integrity of the Sanitary Sewer system.

#### Location:

Other Location

909 E Sprague

### **Project Status:**

Active

Replacement Purchase

#### **External Factors:**

Council action is required to approve Enterprise Fund Rates in order to fully fund this project.

#### Maintenance:

Maintenance of capital facilities, buildings and infrastructure has an impact on a Department's operating budget, and thus routine maintenance costs for new and ongoing projects are identified in the table below.

	2014	2015	2016	2017	2018	2019	Total
Expected Annual Maintenance	\$0	\$0	\$0	\$0	\$0	\$0	\$0

#### **Maintenance Comments:**

Maintenance of the replacement equipment is anticipated to be less expensive than the aging equipment it is replacing.

## **Combination Sewer Cleaners**

WWM-2013-126

#### Spending:

Project Phase	Spending To		Total						
	Date	2014	2015	2016	2017	2018	2019	6-Year Total	
Purchases	\$0	\$0	\$0	\$0	\$0	\$0	\$650,000	\$650,000	\$650,000
Total	\$0	\$0	\$0	\$0	\$0	\$0	\$650,000	\$650,000	\$650,000

## **Funding:**

Funding Name	Source	Status*	Funding to Date		Estimated Funding								
			Date	2014	2015	2016	2017	2018	2019	Total			
Enterprise Fund Rates	Local	Identified	\$0	\$0	\$0	\$0	\$0	\$0	\$650,000	\$650,000			
Total			\$0	\$0	\$0	\$0	\$0	\$0	\$650,000	\$650,000			

<sup>\*</sup>Status definitions:

- Unidentified: Funding source has not yet been determined
- Identified: Funding source has been found, but not yet requested
- Applied: Grant or loan application has been submitted, or budget has been requested
- Awarded: Grant or loan has been offered but the contract has not yet been signed or budget has not yet been approved by Council
- Encumbered: Project contract has been signed and funds have been allocated to spend on the project

## **Heavy Construction Equipment 2015**

WWM-2012-422

#### **Executive Summary:**

This equipment, a 315 trackhoe excavator and 3 yard frontend loader is scheduled to be replaced at this time.

#### **Project Justification:**

Dependable equipment on the job is important in the routine repair of infrastructure saving both time and money. It is essential to have this type of equipment available for emergency situations and a 24/7 response effort.

#### Location:

Other Location

909 E. Sprague

#### **Project Status:**

Active

Replacement Purchase

#### **External Factors:**

Council action is required to approve Enterprise Fund Rates in order to fully fund this project.

#### **Maintenance:**

Maintenance of capital facilities, buildings and infrastructure has an impact on a Department's operating budget, and thus routine maintenance costs for new and ongoing projects are identified in the table below.

	2014	2015	2016	2017	2018	2019	Total
Expected Annual Maintenance	\$0	\$0	\$0	\$0	\$0	\$0	\$0

# **Heavy Construction Equipment 2015**

WWM-2012-422

#### Spending:

Project Phase	Spending To		Estimated Spending									
	Date	2014	2015	2016	2017	2018	2019	6-Year Total				
Purchases	\$0	\$0	\$300,000	\$0	\$0	\$0	\$0	\$300,000	\$300,000			
Total	\$0	\$0	\$300,000	\$0	\$0	\$0	\$0	\$300,000	\$300,000			

## Funding:

Funding Name	Source	Status*	Funding to Date		Estimated Funding								
		Date	2014	2015	2016	2017	2018	2019	Total				
Enterprise Fund Rates	Local	Identified	\$0	\$0	\$300,000	\$0	\$0	\$0	\$0	\$300,000			
Total			\$0	\$0	\$300,000	\$0	\$0	\$0	\$0	\$300,000			

<sup>\*</sup>Status definitions:

- Unidentified: Funding source has not yet been determined
- Identified: Funding source has been found, but not yet requested
- Applied: Grant or loan application has been submitted, or budget has been requested
- Awarded: Grant or loan has been offered but the contract has not yet been signed or budget has not yet been approved by Council
- Encumbered: Project contract has been signed and funds have been allocated to spend on the project

## **Heavy Construction Equipment 2017**

WWM-2012-427

#### **Executive Summary:**

This equipment is used to rehabilitate our existing sanitary sewer and stormwater collection systems.

## **Project Justification:**

To maintain the capacity of the existing collection systems.

#### Location:

Other Location

909 E. Sprague

#### **Project Status:**

Active

Replacement Vehicle

#### **External Factors:**

Council action is required to approve Enterprise Fund Rates in order to fully fund this project.

#### Maintenance:

Maintenance of capital facilities, buildings and infrastructure has an impact on a Department's operating budget, and thus routine maintenance costs for new and ongoing projects are identified in the table below.

	2014	2015	2016	2017	2018	2019	Total
Expected Annual Maintenance	\$0	\$0	\$0	\$0	\$0	\$0	\$0

# **Heavy Construction Equipment 2017**

WWM-2012-427

#### Spending:

Project Phase	Spending To		Estimated Spending									
	Date	2014	2015	2016	2017	2018	2019	6-Year Total				
Purchases	\$0	\$0	\$0	\$0	\$300,000	\$0	\$0	\$300,000	\$300,000			
Total	\$0	\$0	\$0	\$0	\$300,000	\$0	\$0	\$300,000	\$300,000			

## **Funding:**

Funding Name	Source	Status*	Funding to				Estimated Fundi	ng		
		Date	2014	2015	2016	2017	2018	2019	Total	
Enterprise Fund Rates	Local	Identified	\$0	\$0	\$0	\$0	\$300,000	\$0	\$0	\$300,000
Total			\$0	\$0	\$0	\$0	\$300,000	\$0	\$0	\$300,000

<sup>\*</sup>Status definitions:

- Unidentified: Funding source has not yet been determined
- Identified: Funding source has been found, but not yet requested
- Applied: Grant or loan application has been submitted, or budget has been requested
- Awarded: Grant or loan has been offered but the contract has not yet been signed or budget has not yet been approved by Council
- Encumbered: Project contract has been signed and funds have been allocated to spend on the project

## Jet Rodder 2018

WWM-2012-431

#### **Executive Summary:**

This truck is used for cleaning roots and debris from the sanitary sewer and stormwater collection systems.

## **Project Justification:**

To maintain the capacity of the existing infrastructure systems.

#### Location:

Other Location

909 E. Sprague

#### **Project Status:**

Active

Replacement Vehicle

#### **External Factors:**

Council action is required to approve Enterprise Fund Rates in order to fully fund this project.

#### Maintenance:

Maintenance of capital facilities, buildings and infrastructure has an impact on a Department's operating budget, and thus routine maintenance costs for new and ongoing projects are identified in the table below.

	2014	2015	2016	2017	2018	2019	Total
Expected Annual Maintenance	\$0	\$0	\$0	\$0	\$0	\$0	\$0

## Jet Rodder 2018

WWM-2012-431

#### Spending:

Project Phase	Spending To	Estimated Spending									
	Date	2014	2015	2016	2017	2018	2019	6-Year Total			
Purchases	\$0	\$0	\$0	\$0	\$0	\$200,000	\$0	\$200,000	\$200,000		
Total	\$0	\$0	\$0	\$0	\$0	\$200,000	\$0	\$200,000	\$200,000		

## **Funding:**

Funding Name	Source	Status*	Funding to Date			1	Estimated Fundi	ng		
			Date	2014	2015	2016	2017	2018	2019	Total
Enterprise Fund Rates	Local	Identified	\$0	\$0	\$0	\$0	\$0	\$200,000	\$0	\$200,000
Total			\$0	\$0	\$0	\$0	\$0	\$200,000	\$0	\$200,000

<sup>\*</sup>Status definitions:

- Unidentified: Funding source has not yet been determined
- Identified: Funding source has been found, but not yet requested
- Applied: Grant or loan application has been submitted, or budget has been requested
- Awarded: Grant or loan has been offered but the contract has not yet been signed or budget has not yet been approved by Council
- Encumbered: Project contract has been signed and funds have been allocated to spend on the project

## Mechanical Sewer Rodder 2015

WWM-2012-420

#### **Executive Summary:**

This truck is used to remove roots from the sanitary sewer system throughout the City.

## **Project Justification:**

To maintain the capacity of the wastewater collection system

#### Location:

Other Location

909 E. Sprague

#### **Project Status:**

Active

Replacement Purchase

#### **External Factors:**

Council action is required to approve Enterprise Fund Rates in order to fully fund this project.

#### Maintenance:

Maintenance of capital facilities, buildings and infrastructure has an impact on a Department's operating budget, and thus routine maintenance costs for new and ongoing projects are identified in the table below.

	2014	2015	2016	2017	2018	2019	Total
Expected Annual Maintenance	\$0	\$0	\$0	\$0	\$0	\$0	\$0

## Mechanical Sewer Rodder 2015

WWM-2012-420

#### Spending:

Project Phase	Spending To	Estimated Spending									
	Date	2014	2015	2016	2017	2018	2019	6-Year Total			
Purchases	\$0	\$0	\$150,000	\$0	\$0	\$0	\$0	\$150,000	\$150,000		
Total	\$0	\$0	\$150,000	\$0	\$0	\$0	\$0	\$150,000	\$150,000		

## Funding:

Funding Name	Source	Status*	Funding to Date		Estimated Funding								
		Date	2014	2015	2016	2017	2018	2019	Total				
Enterprise Fund Rates	Local	Identified	\$0	\$0	\$150,000	\$0	\$0	\$0	\$0	\$150,000			
Total			\$0	\$0	\$150,000	\$0	\$0	\$0	\$0	\$150,000			

<sup>\*</sup>Status definitions:

- Unidentified: Funding source has not yet been determined
- Identified: Funding source has been found, but not yet requested
- Applied: Grant or loan application has been submitted, or budget has been requested
- Awarded: Grant or loan has been offered but the contract has not yet been signed or budget has not yet been approved by Council
- Encumbered: Project contract has been signed and funds have been allocated to spend on the project

## North Side Service Truck 2017

WWM-2012-429

#### **Executive Summary:**

This Vehicle is used for maintaining the collection system and is responsible for citizen and emergency calls throughout the day.

#### **Project Justification:**

To maintain the capacity of the existing infrastructure.

#### Location:

Other Location

909 E. Sprague

### **Project Status:**

Active

Replacement Vehicle

#### **External Factors:**

Council action is required to approve Enterprise Fund Rates in order to fully fund this project.

#### Maintenance:

Maintenance of capital facilities, buildings and infrastructure has an impact on a Department's operating budget, and thus routine maintenance costs for new and ongoing projects are identified in the table below.

	2014	2015	2016	2017	2018	2019	Total
Expected Annual Maintenance	\$0	\$0	\$0	\$0	\$0	\$0	\$0

## North Side Service Truck 2017

WWM-2012-429

#### Spending:

Project Phase	Spending To	Estimated Spending									
	Date	2014	2015	2016	2017	2018	2019	6-Year Total			
Purchases	\$0	\$0	\$0	\$0	\$150,000	\$0	\$0	\$150,000	\$150,000		
Total	\$0	\$0	\$0	\$0	\$150,000	\$0	\$0	\$150,000	\$150,000		

## Funding:

Funding Name	Source	Status*	Funding to				Estimated Fundi	ng		
			Date	2014	2015	2016	2017	2018	2019	Total
Enterprise Fund Rates	Local	Identified	\$0	\$0	\$0	\$0	\$150,000	\$0	\$0	\$150,000
Total			\$0	\$0	\$0	\$0	\$150,000	\$0	\$0	\$150,000

<sup>\*</sup>Status definitions:

- Unidentified: Funding source has not yet been determined
- Identified: Funding source has been found, but not yet requested
- Applied: Grant or loan application has been submitted, or budget has been requested
- Awarded: Grant or loan has been offered but the contract has not yet been signed or budget has not yet been approved by Council
- Encumbered: Project contract has been signed and funds have been allocated to spend on the project

## One Ton Dump Truck 2014

WWM-2012-418

#### **Executive Summary:**

This truck is used by our construction crews and our service crews to change rings and covers that are worn out typically on major arterials, and from snow plow damage each year.

#### **Project Justification:**

To maintain the capacity and integrity of the waste water collection system.

#### Location:

Other Location

909 E. Sprague

### **Project Status:**

Active

Replacement Purchase

#### **External Factors:**

Council action is required to approve Enterprise Fund Rates in order to fully fund this project.

#### Maintenance:

Maintenance of capital facilities, buildings and infrastructure has an impact on a Department's operating budget, and thus routine maintenance costs for new and ongoing projects are identified in the table below.

	2014	2015	2016	2017	2018	2019	Total
Expected Annual Maintenance	\$0	\$0	\$0	\$0	\$0	\$0	\$0

# One Ton Dump Truck 2014

WWM-2012-418

#### Spending:

Project Phase	Spending To	Estimated Spending									
	Date	2014	2015	2016	2017	2018	2019	6-Year Total			
Purchases	\$0	\$75,000	\$0	\$0	\$0	\$0	\$0	\$75,000	\$75,000		
Total	\$0	\$75,000	\$0	\$0	\$0	\$0	\$0	\$75,000	\$75,000		

## Funding:

Funding Name	Source	Status*	Funding to Date		Estimated Funding								
			Date	2014	2015	2016	2017	2018	2019	Total			
Enterprise Fund Rates	Local	Identified	\$0	\$75,000	\$0	\$0	\$0	\$0	\$0	\$75,000			
Total			\$0	\$75,000	\$0	\$0	\$0	\$0	\$0	\$75,000			

<sup>\*</sup>Status definitions:

- Unidentified: Funding source has not yet been determined
- Identified: Funding source has been found, but not yet requested
- Applied: Grant or loan application has been submitted, or budget has been requested
- · Awarded: Grant or loan has been offered but the contract has not yet been signed or budget has not yet been approved by Council
- Encumbered: Project contract has been signed and funds have been allocated to spend on the project

## Pumper/Tank Truck 2016

WWM-2012-426

#### **Executive Summary:**

This vehicle is used in conjunction with the service crews to maintain the sanitary sewer collection system.

## **Project Justification:**

To maintain the capacity of the collection system.

#### Location:

Other Location

909 E. Sprague

#### **Project Status:**

Active

Replacement vehicle

#### **External Factors:**

Council action is required to approve Enterprise Fund Rates in order to fully fund this project.

#### **Maintenance:**

Maintenance of capital facilities, buildings and infrastructure has an impact on a Department's operating budget, and thus routine maintenance costs for new and ongoing projects are identified in the table below.

	2014	2015	2016	2017	2018	2019	Total
Expected Annual Maintenance	\$0	\$0	\$0	\$0	\$0	\$0	\$0

# Pumper/Tank Truck 2016

WWM-2012-426

#### Spending:

Project Phase	Spending To	Estimated Spending									
	Date	2014	2015	2016	2017	2018	2019	6-Year Total			
Purchases	\$0	\$0	\$0	\$150,000	\$0	\$0	\$0	\$150,000	\$150,000		
Total	\$0	\$0	\$0	\$150,000	\$0	\$0	\$0	\$150,000	\$150,000		

## Funding:

Funding Name	Source	Status*	Funding to Date	Estimated Funding								
			Date	2014	2015	2016	2017	2018	2019	Total		
Enterprise Fund Rates	Local	Identified	\$0	\$0	\$0	\$150,000	\$0	\$0	\$0	\$150,000		
Total			\$0	\$0	\$0	\$150,000	\$0	\$0	\$0	\$150,000		

<sup>\*</sup>Status definitions:

- Unidentified: Funding source has not yet been determined
- Identified: Funding source has been found, but not yet requested
- Applied: Grant or loan application has been submitted, or budget has been requested
- · Awarded: Grant or loan has been offered but the contract has not yet been signed or budget has not yet been approved by Council
- Encumbered: Project contract has been signed and funds have been allocated to spend on the project

## Pumper/Tank Truck 2018

WWM-2012-433

#### **Executive Summary:**

This truck is used in conjunction with our service crews in maintaining both the Sanitary Sewer and Stormwater collection systems.

#### **Project Justification:**

To maintain the capacity of the existing system.

#### Location:

Other Location

909 E. Sprague

### **Project Status:**

Active

Replacement Purchase

#### **External Factors:**

Council action is required to approve Enterprise Fund Rates in order to fully fund this project.

#### Maintenance:

Maintenance of capital facilities, buildings and infrastructure has an impact on a Department's operating budget, and thus routine maintenance costs for new and ongoing projects are identified in the table below.

	2014	2015	2016	2017	2018	2019	Total
Expected Annual Maintenance	\$0	\$0	\$0	\$0	\$0	\$0	\$0

# Pumper/Tank Truck 2018

WWM-2012-433

#### Spending:

Project Phase	Spending To		Estimated Spending									
	Date	2014	2015	2016	2017	2018	2019	6-Year Total				
Purchases	\$0	\$0	\$0	\$0	\$0	\$200,000	\$0	\$200,000	\$200,000			
Total	\$0	\$0	\$0	\$0	\$0	\$200,000	\$0	\$200,000	\$200,000			

## Funding:

Funding Name	Source	Status*	Funding to Date	Estimated Funding							
		Date	2014	2015	2016	2017	2018	2019	Total		
Enterprise Fund Rates	Local	Identified	\$0	\$0	\$0	\$0	\$0	\$200,000	\$0	\$200,000	
Total			\$0	\$0	\$0	\$0	\$0	\$200,000	\$0	\$200,000	

<sup>\*</sup>Status definitions:

- Unidentified: Funding source has not yet been determined
- Identified: Funding source has been found, but not yet requested
- Applied: Grant or loan application has been submitted, or budget has been requested
- Awarded: Grant or loan has been offered but the contract has not yet been signed or budget has not yet been approved by Council
- Encumbered: Project contract has been signed and funds have been allocated to spend on the project

## 37th Avenue Stormwater Upsizing

WWM-2013-119

#### **Executive Summary:**

This project will construct a stormwater conveyance system to a treatment and infiltration facility. This piping system will also collect tributary areas to the north of 37th Avenue

#### **Project Justification:**

37th Avenue currently experiences localized flooding within the project limits. This creates water quality issues as well as pedestrian and motorist safety issues. This area is also prone to flooding in basements.

#### Location:

Other Location

37th Avenue between Regal and Custer Streets

#### **Project Status:**

Active

This project will begin design in 2014 with construction in 2015.

#### **External Factors:**

This project will be constructed in coordination with the Hazel's Creek Downstream project. Timing of the two projects will need to be coordinated. Council action is required to approve Enterprise Fund Rates in order to fully fund this project.

#### Maintenance:

Maintenance of capital facilities, buildings and infrastructure has an impact on a Department's operating budget, and thus routine maintenance costs for new and ongoing projects are identified in the table below.

	2014	2015	2016	2017	2018	2019	Total
Expected Annual Maintenance	\$0	\$0	\$0	\$0	\$0	\$0	\$0

# 37th Avenue Stormwater Upsizing

WWM-2013-119

#### Spending:

Project Phase	Spending To Date				Estimated Spen	ding			Total
Date		2014	2015	2016	2017	2018	2019	6-Year Total	
Construction	\$0	\$0	\$230,000	\$0	\$0	\$0	\$0	\$230,000	\$230,000
Design	\$0	\$20,000	\$0	\$0	\$0	\$0	\$0	\$20,000	\$20,000
Total	\$0	\$20,000	\$230,000	\$0	\$0	\$0	\$0	\$250,000	\$250,000

## **Funding:**

Funding Name	Source	Status*	Funding to				Estimated Fundi	ng		
			Date	2014	2015	2016	2017	2018	2019	Total
Enterprise Fund Rates	Local	Identified	\$0	\$20,000	\$230,000	\$0	\$0	\$0	\$0	\$250,000
Total			\$0	\$20,000	\$230,000	\$0	\$0	\$0	\$0	\$250,000

#### \*Status definitions:

- Unidentified: Funding source has not yet been determined
- Identified: Funding source has been found, but not yet requested
- Applied: Grant or loan application has been submitted, or budget has been requested
- Awarded: Grant or loan has been offered but the contract has not yet been signed or budget has not yet been approved by Council
- Encumbered: Project contract has been signed and funds have been allocated to spend on the project

## **Bio-Infiltration System Rehabilitation**

WWM-2012-22

#### **Executive Summary:**

Replaces soils and vegetation (grass)of existing bio-infiltration swales to restore proper function.

#### **Project Justification:**

'Bio-Infiltration Systems' or grass percolation areas are commonly known as 'grassy swales' or "208 swales". The City maintains approximately 10 acres of grass percolation areas along arterial streets that treat and dispose of stormwater. Most grass percolation areas will have a drywell to allow excess storm water to infiltrate into the ground during large storms. City staff performs regular maintenance in order to maintain the effectiveness of these facilities. Grass percolation areas have a 20-year design life. This project provides for this substantial rehabilitation effort along arterials, etc. The purpose of this project is to restore functionality to swales demonstrating sub-standard performance.

#### Location:

Other Location

These rehabilitation projects will occur throughout the City.

#### **Project Status:**

Active

This is an ongoing project.

#### **External Factors:**

Council action is required to approve Enterprise Fund Rates in order to fully fund this project.

#### **Maintenance:**

Maintenance of capital facilities, buildings and infrastructure has an impact on a Department's operating budget, and thus routine maintenance costs for new and ongoing projects are identified in the table below.

	2014	2015	2016	2017	2018	2019	Total
Expected Annual Maintenance	\$0	\$0	\$0	\$0	\$0	\$0	\$0

# **Bio-Infiltration System Rehabilitation**

WWM-2012-22

#### Spending:

Project Phase	Spending To Date	To Estimated Spending								
	Date	2014	2015	2016	2017	2018	2019	6-Year Total		
Construction	\$0	\$100,000	\$100,000	\$100,000	\$100,000	\$100,000	\$100,000	\$600,000	\$600,000	
Total	\$0	\$100,000	\$100,000	\$100,000	\$100,000	\$100,000	\$100,000	\$600,000	\$600,000	

#### **Funding:**

Funding Name	Source	Status*	Funding to Date				Estimated Fundi	ng		
		Date	2014	2015	2016	2017	2018	2019	Total	
Enterprise Fund Rates	Local	Identified	\$0	\$100,000	\$100,000	\$100,000	\$100,000	\$100,000	\$100,000	\$600,000
Total			\$0	\$100,000	\$100,000	\$100,000	\$100,000	\$100,000	\$100,000	\$600,000

<sup>\*</sup>Status definitions:

- Unidentified: Funding source has not yet been determined
- Identified: Funding source has been found, but not yet requested
- Applied: Grant or loan application has been submitted, or budget has been requested
- Awarded: Grant or loan has been offered but the contract has not yet been signed or budget has not yet been approved by Council
- Encumbered: Project contract has been signed and funds have been allocated to spend on the project

## Cochran Basin Stormwater Improvements

WWM-2013-137

#### **Executive Summary:**

This project will eliminate the direct discharge of stormwater to the Spokane River by treating and infiltrating stormwater runoff. The Cochran Basin has been divided into 16 smaller sub-basins. Each of these sub-basins will be evaluated to determine the most cost effective BMPs.

#### **Project Justification:**

By eliminating the discharge of stormwater from the Cochran Basin, approximately 50% of the City of Spokane's stormwater discharge to the Spokane River will be removed. All stormwater from this basin will be treated to meet the TMDL requirements from the Department of Ecology.

#### Location:

Other Location

North Spokane

#### **Project Status:**

Active

The project is currently in the planning stage. Design on the project will likely begin in the next year.

#### **External Factors:**

Council action is required to approve Enterprise Fund Rates in order to fully fund this project.

#### **Maintenance:**

Maintenance of capital facilities, buildings and infrastructure has an impact on a Department's operating budget, and thus routine maintenance costs for new and ongoing projects are identified in the table below.

	2014	2015	2016	2017	2018	2019	Total
Expected Annual Maintenance	\$0	\$0	\$0	\$0	\$0	\$0	\$0

# Cochran Basin Stormwater Improvements

WWM-2013-137

#### Spending:

Project Phase	Spending To Date		Estimated Spending									
	Date	2014	2015	2016	2017	2018	2019	6-Year Total				
Construction	\$0	\$2,000,000	\$3,000,000	\$15,000,000	\$15,000,000	\$0	\$0	\$35,000,000	\$35,000,000			
Total	\$0	\$2,000,000	\$3,000,000	\$15,000,000	\$15,000,000	\$0	\$0	\$35,000,000	\$35,000,000			

## **Funding:**

Funding Name	Source	Status*	Funding to Date			E	Estimated Fundi	ng		
			Date	2014	2015	2016	2017	2018	2019	Total
Ecology SRF Loan	State	Awarded	\$6,000,000	\$2,000,000	\$3,000,000	\$1,000,000	\$0	\$0	\$0	\$12,000,000
Enterprise Fund Rates	Local	Identified	\$0	\$0	\$0	\$14,000,000	\$15,000,000	\$0	\$0	\$29,000,000
Total			\$6,000,000	\$2,000,000	\$3,000,000	\$15,000,000	\$15,000,000	\$0	\$0	\$41,000,000

<sup>\*</sup>Status definitions:

- Unidentified: Funding source has not yet been determined
- Identified: Funding source has been found, but not yet requested
- Applied: Grant or loan application has been submitted, or budget has been requested
- Awarded: Grant or loan has been offered but the contract has not yet been signed or budget has not yet been approved by Council
- Encumbered: Project contract has been signed and funds have been allocated to spend on the project

## Hazel's Creek Downstream

WWM-2012-16

#### **Executive Summary:**

Design and construction stormwater conveyance and infiltration downstream of Hazel's Creek Stormwater Facility.

#### **Project Justification:**

This project will implement infrastructure improvements as warranted by new development on the Moran Prairie. Hazel's Creek Stormwater Facility infiltration capacity is limited by a downstream restriction. As more capacity is necessary at Hazel's Creek, stormwater will be conveyed in a piping system downstream. The first phase will complete design to connect to 37th and Rebecca facility. Construction will include conveyance piping as well as improvements for infiltration at 37th and Rebecca. The next phase will convey the excess stormwater for underground infiltration in area of Cuba Street and 35th Avenue. The phasing will coincide with the needs of development.

#### Location:

Other Location

44th and Regal in South Spokane

#### **Project Status:**

Active

Design is scheduled to begin in 2013.

#### **External Factors:**

This project may be dependent on outside funding sources to begin construction. Council action is required to approve Enterprise Fund Rates in order to fully fund this project.

#### Maintenance:

Maintenance of capital facilities, buildings and infrastructure has an impact on a Department's operating budget, and thus routine maintenance costs for new and ongoing projects are identified in the table below.

	2014	2015	2016	2017	2018	2019	Total
Expected Annual Maintenance	\$0	\$0	\$0	\$0	\$0	\$0	\$0

## Hazel's Creek Downstream

WWM-2012-16

## Spending:

Project Phase	Spending To			Total					
	Date	2014	2015	2016	2017	2018	2019	6-Year Total	
Construction	\$0	\$114,300	\$1,314,660	\$0	\$0	\$0	\$0	\$1,428,960	\$1,428,960
Total	\$0	\$114,300	\$1,314,660	\$0	\$0	\$0	\$0	\$1,428,960	\$1,428,960

## **Funding:**

Funding Name	Source	Status*	Funding to Date	Estimated Funding						
			Date	2014	2015	2016	2017	2018	2019	Total
Ecology SRF Loan	State	Identified	\$0	\$114,300	\$1,314,660	\$0	\$0	\$0	\$0	\$1,428,960
Total			\$0	\$114,300	\$1,314,660	\$0	\$0	\$0	\$0	\$1,428,960

#### \*Status definitions:

- Unidentified: Funding source has not yet been determined
- Identified: Funding source has been found, but not yet requested
- Applied: Grant or loan application has been submitted, or budget has been requested
- Awarded: Grant or loan has been offered but the contract has not yet been signed or budget has not yet been approved by Council
- Encumbered: Project contract has been signed and funds have been allocated to spend on the project

## **High Drive Stormwater Improvements**

WWM-2013-121

#### **Executive Summary:**

This project will create stormwater treatment and disposal areas within the project limits and will remove flows from the combined sewer system.

#### **Project Justification:**

This project is necessary to reduce flows going into the combined sewer system and causing overflows to the Spokane River.

#### Location:

Other Location

High Drive between Grand Blvd. and 29th Ave.

#### **Project Status:**

Active

The project will start design in 2013.

#### **External Factors:**

Council action is required to approve Enterprise Fund Rates in order to fully fund this project.

#### Maintenance:

Maintenance of capital facilities, buildings and infrastructure has an impact on a Department's operating budget, and thus routine maintenance costs for new and ongoing projects are identified in the table below.

	2014	2015	2016	2017	2018	2019	Total
Expected Annual Maintenance	\$0	\$0	\$0	\$0	\$0	\$0	\$0

# **High Drive Stormwater Improvements**

WWM-2013-121

#### Spending:

Project Phase	Spending To				Estimated Spen	ding	ng							
	Date	2014	2015	2016	2017	2018	2019	6-Year Total						
Construction	\$0	\$800,000	\$0	\$0	\$0	\$0	\$0	\$800,000	\$800,000					
Total	\$0	\$800,000	\$0	\$0	\$0	\$0	\$0	\$800,000	\$800,000					

## **Funding:**

Funding Name	Source	Status* Funding to Date	Funding to	Estimated Funding								
			Date	2014	2015	2016	2017	2018	2019	Total		
Enterprise Fund Rates	Local	Identified	\$0	\$800,000	\$0	\$0	\$0	\$0	\$0	\$800,000		
Total			\$0	\$800,000	\$0	\$0	\$0	\$0	\$0	\$800,000		

<sup>\*</sup>Status definitions:

- Unidentified: Funding source has not yet been determined
- Identified: Funding source has been found, but not yet requested
- Applied: Grant or loan application has been submitted, or budget has been requested
- Awarded: Grant or loan has been offered but the contract has not yet been signed or budget has not yet been approved by Council
- Encumbered: Project contract has been signed and funds have been allocated to spend on the project

## **Next Level of Treatment Implementation**

WWM-2012-106

#### **Executive Summary:**

Engineering report, design and final construction of the final effluent filtration technology to remove phosphorus as required by the NPDES permit.

#### **Project Justification:**

This project consists of an engineering report, design and final construction of the final effluent filtration technology (or technologies) selected in the pilot project to seasonally remove phosphorus down to the seasonal average of 17.8 pounds per day (based on the draft NPDES permit). The filters will be installed to discharge higher quality effluent to the Spokane River. The engineering report concerning the final effluent filter will be submitted to the State Department of Ecology. This project will reduce the amount of phosphorus that currently discharges to the Spokane River.

#### Location:

Other Location

RPWRF 4401 N. A.L. White Parkway

#### **Project Status:**

Active

Design will begin in 2013 and construction will begin in 2014.

#### **External Factors:**

Council action is required to approve Enterprise Fund Rates in order to fully fund this project.

#### **Maintenance:**

Maintenance of capital facilities, buildings and infrastructure has an impact on a Department's operating budget, and thus routine maintenance costs for new and ongoing projects are identified in the table below.

	2014	2015	2016	2017	2018	2019	Total
Expected Annual Maintenance	\$0	\$0	\$0	\$0	\$0	\$0	\$0

# **Next Level of Treatment Implementation**

WWM-2012-106

#### Spending:

Project Phase	Spending To				Estimated Spen	ding			Total
	Date	2014	2015	2016	2017	2018	2019	6-Year Total	
Construction	\$0	\$28,160,000	\$58,400,000	\$58,400,000	\$2,000,000	\$0	\$0	\$146,960,000	\$146,960,000
Total	\$0	\$28,160,000	\$58,400,000	\$58,400,000	\$2,000,000	\$0	\$0	\$146,960,000	\$146,960,000

## Funding:

Funding Name	Source	Status*	Funding to Date	Estimated Funding								
			Date	2014	2015	2016	2017	2018	2019	Total		
Enterprise Fund Rates	Local	Identified	\$0	\$28,160,000	\$58,400,000	\$58,400,000	\$2,000,000	\$0	\$0	\$146,960,000		
Total			\$0	\$28,160,000	\$58,400,000	\$58,400,000	\$2,000,000	\$0	\$0	\$146,960,000		

<sup>\*</sup>Status definitions:

- Unidentified: Funding source has not yet been determined
- Identified: Funding source has been found, but not yet requested
- Applied: Grant or loan application has been submitted, or budget has been requested
- Awarded: Grant or loan has been offered but the contract has not yet been signed or budget has not yet been approved by Council
- Encumbered: Project contract has been signed and funds have been allocated to spend on the project

## **Reclaimed Water Distribution Projects**

WWM-2012-110

#### **Executive Summary:**

This project will design and construct the recommended facilities, if they are found feasible.

#### **Project Justification:**

The purpose of this project is to reduce the amount of phosphorus that currently discharges to the Spokane River and to conserve sole-source Spokane-Rathdrum Prairie Aquifer water.

#### Location:

Other Location

The location could be anywhere in the City of Spokane

#### **Project Status:**

Active

Construction is scheduled to start in 2018.

#### **External Factors:**

Council action is required to approve Enterprise Fund Rates in order to fully fund this project.

#### **Maintenance:**

Maintenance of capital facilities, buildings and infrastructure has an impact on a Department's operating budget, and thus routine maintenance costs for new and ongoing projects are identified in the table below.

	2014	2015	2016	2017	2018	2019	Total
Expected Annual Maintenance	\$0	\$0	\$0	\$0	\$0	\$0	\$0

# Reclaimed Water Distribution Projects

WWM-2012-110

#### Spending:

Project Phase	Spending To		Estimated Spending								
Date		2014	2015	2016	2017	2018	2019	6-Year Total			
Construction	\$0	\$0	\$0	\$0	\$0	\$1,000,000	\$0	\$1,000,000	\$1,000,000		
Design	\$0	\$0	\$0	\$280,000	\$300,000	\$300,000	\$0	\$880,000	\$880,000		
Total	\$0	\$0	\$0	\$280,000	\$300,000	\$1,300,000	\$0	\$1,880,000	\$1,880,000		

## **Funding:**

Funding Name	Source	Status*	Funding to Date		Estimated Funding							
		Date	2014	2015	2016	2017	2018	2019	Total			
Enterprise Fund Rates	Local	Identified	\$0	\$0	\$0	\$280,000	\$300,000	\$1,300,000	\$0	\$1,880,000		
Total			\$0	\$0	\$0	\$280,000	\$300,000	\$1,300,000	\$0	\$1,880,000		

<sup>\*</sup>Status definitions:

- Unidentified: Funding source has not yet been determined
- Identified: Funding source has been found, but not yet requested
- Applied: Grant or loan application has been submitted, or budget has been requested
- Awarded: Grant or loan has been offered but the contract has not yet been signed or budget has not yet been approved by Council
- Encumbered: Project contract has been signed and funds have been allocated to spend on the project

This Page Intentionally left blank.